

# **ENA SAFETY, HEALTH & ENVIRONMENT (SHE) STANDARD**

SHE Standard 07

Model Distribution Safety Rules

2022 Issue 3

Registered office Energy Networks Association Limited, 4 More London Riverside, London SE1 2AU t. +44 (0)20 7706 5100 e. info@energynetworks.org energynetworks.org

# **INTRODUCTION**

Energy Networks Association (ENA) Electricity Member Companies are committed to sharing best practice and working with the Regulators to successfully manage the risks to health and safety within the Electricity Industry. Where all ENA Electricity Member Companies agree to follow a similar approach to manage a specific risk the intention will be to formalise a common standard. This will be communicated to HSE for their information and will provide operational inspectors with an understanding of the minimum standards they should expect when visiting an ENA Electricity Member Company.

NOTE: This document is a reformatted version of ENA SHE Notes of Guidance 010. The content has been revised. The last edition of this document was issued in 2016.

These are Model Distribution Safety Rules (MDSR). These have been prepared following extensive consultation with ENA Electricity Member Companies who are users of these MDSR. It is recognised that such Companies base their own Company Safety Rules on these MDSR and do not necessarily issue these MDSR to staff. Please ensure that you check with the Distribution Network Operator's or Distribution System Operator's own rules before carrying out any work activity on their network. Compliance with the requirements of this document **Shall** not be taken as meeting all health and safety legal duties. All rights reserved. No part of this publication may be reproduced, stored in a retrieval system or transmitted in any form or by any means, electronic, mechanical, photocopying, recording or otherwise, without the prior written consent of ENA.

#### **BACKGROUND NOTES TO THE MODEL DISTRIBUTION SAFETY RULES**

#### **ENA SHE Standard 07:**

These MDSR have been prepared following extensive consultation with Member Companies who are users of these MDSR. It is recognised that such Companies base their own Company Safety Rules on these MDSR and do not necessarily issue these MDSR to staff.

These MDSR are based on the *ENA SHE Notes of Guidance 010* MDSR 2005 (last amended in 2010, converted into a SHE Standard in 2014 and subsequently reviewed in 2016). These have been reviewed and reformatted into a new SHE Standard template and details of the latest revisions can be found in the accompanying document; *ENA SHE 007 – Issue 3 Revision – Final Submissions v4.1 Final Issued*. Amendments are also underlined.

# RISK ASSESSMENT (qualitative – utilising ALARP)

These MDSR have been designed and developed over many years utilising the competence and experience of Operational Electrical Engineers, Managers and other such professionals.

Governance and management of these <u>MDSR</u> is provided by the Energy Networks Association on behalf of member Electricity Companies. This structured management approach is essential for the continuous improvement and proper control of these MDSR.

Whilst it is a fact that operator competence, discipline and compliance with these MDSR (and any associated procedures) as a minimum is required to facilitate safe working; it is also true that these MDSR are, so far as reasonably practicable, considered to be a safe system of work for people to use when working or operating on or near the Electrical Transmission and Distribution **Systems**. The risk assessment shown below supports this conclusion:

# **Assumptions (existing Control Measures)**

- Operators stop and ask for help if they are unsure;
- Operator compliance, discipline and competence:
- Operational roles, responsibilities and authorisations in place;
- Effective communication of rules and associated procedures (of any kind);
- Transmission and Distribution <u>System</u> assets are fit for purpose;
- These MDSR form only part of Member Companies SHE Management Systems and as such additional complimentary and supporting arrangements are in place to cover the remaining requirements of the SHE Management Systems chosen by Member Companies.

#### **Event**

The risk of a person or persons being injured whilst operating within these MDSR.

#### Likelihood

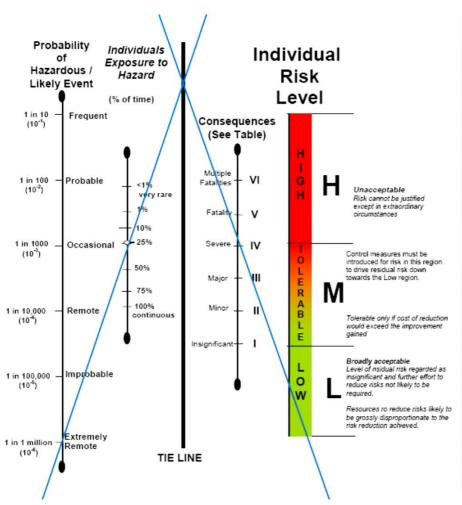
Whilst considering the number of people working within the Electricity Supply Industry within the UK and their every-day potential exposure to the **System** and the assumptions listed above the likelihood is considered to be 'Extremely Remote'.

# **Exposure**

Conservative view <u>taken</u> – considering a busy operator facing exposure to the Transmission or Distribution <u>System</u> for approx. 8 hours of their working day = 25% on the ALARP calculator.

# **Most Likely Consequence**

Conservative view <u>taken</u> – dependent on activity and therefore the most likely outcome is considered to be one person incurring a 'severe injury'.



Consequences			
VI	Multiple Fatalities	1	
V	Fatality		
IV	Severe	Permanent disability / loss of sight	
Ш	Major	Serious injury (effects reversible)	
II	Minor	Injury requiring medical treatment	
1	Insignificant Bruising / First Ai		
Exposure	(Based on working week of 5 X 8hr days)		
to Hazard	per week	per day	
0.5%	3/4 hr	10 mins	
1%	1.5 hrs	20 mins	
2.5%	3 3/4 hrs	45 mins	
5%	8 hrs	1 ½ hrs	
7.5%	12 hrs	2 1/2 hrs	
10%	16 hrs	3 hrs	
15%	24 hrs	5 hrs	
20%	32 hrs	6.5 hrs	
25%	40 hrs	8 hrs	
50%	80 hrs	16 hrs	
75%	120 hrs	24	
100%	160 hrs	24 hrs	

# **RECEIPT**

# RETURN TO SYSTEM OPERATIONS ENA MODEL DISTRIBUTION SAFETY RULES

2022	<b>Edition</b>

I acknowledge receipt of this copy:
Signature
Please print name and company clearly below:
Name
Company
Date /

# **ENA MODEL DISTRIBUTION SAFETY RULES**

<u>2022</u> Edition
Issued to:
Signature
Please print name and company clearly below:
Name
Company
Date /

# **REVISIONS**

Any further revisions to the MDSR will be numbered and the appropriate page(s) will be identified by the number of the revision and the year revised. A new "Revisions" page will be produced to cover further revisions. Latest amendments will be underlined within the document. The latest revisions can be found in the accompanying document; ENA SHE 007 – Issue 3 Revision – Final Submissions v4.1 Final Issued.

#### **FOREWORD**

These MDSR provide a set of generic rules that <u>Electricity Companies</u> may use as the foundation of their safety management system for operations on their networks (<u>defined as System in these Rules</u>). They were originally written using experience gained over many years of operating electricity networks and are now regularly reviewed in the light of recent events and the introduction of updated equipment and new technology. Where practical, revisions have been included as a result of pro-active risk assessments of new circumstances in addition to lessons learned reactively.

The MDSR is a copyrighted document and they have been produced and approved by the Safety, Health and Environment Committee of Energy Networks Association.

These MDSR are written to fulfil a number of extremely important roles:

- By documenting generic safe systems of work, these MDSR, in conjunction with Approved
  procedures produced following risk assessments by individual companies of their own
  circumstances, fulfil a variety of legal obligations placed on Electricity Companies by legislation
  such as the Health and Safety at Work (etc) Act 1974 and the Management of Health and
  Safety at Work Regulations 1999;
- They provide a common framework that allows co-operation and safe movement of staff and contractors to operate or work on, or in the vicinity of, electrical distribution and transmission <u>Systems</u> throughout the country;
- They allow best practicable safety standards in relation to electrical distribution and transmission **Systems** to be known and shared throughout the industry; and
- Most importantly, they provide guidance to staff and contractors working in the industry to
  ensure that they are able to work safely and reduce the risk of serious injury to themselves and
  their colleagues when operating or working on, or in the vicinity of, electrical distribution and
  transmission Systems.

These MDSR are considered to be a good practice safe system of work within the UK when considering the requirements of the Electricity at Work Regulations 1989 (as amended). These Rules align with the requirements of BS EN 50110 at the time of revision.

# ENA SHE Standard 07: 2022 Issue 3

# **CONTENTS**

		Page
FORE	EWORD	8
POLIC	CY	14
SAFE	TY RULES:	15
SECT	ION 1 - GENERAL PROVISIONS	
1.1	Scope and Application of the MDSR	15
1.2	Other Safety Rules, Related Documents	15
	and Procedures	
1.3	Information, Instruction and Training	16
1.4	Issue of MDSR	16
1.5	Variation of MDSR	16
1.6	Special Procedures	16
1.7	Objections	17
1.8	Reporting of Accidents and Dangerous Occurrences	17
1.9	Duties	17
1.10	Use and Wearing of Safety Equipment and Protective Clothing	17
1.11	Treatment for Electric Shock	18
SECT	ION 2 - DEFINITIONS	19
SECT	ION 3 - GENERAL SAFETY PRECAUTIONS	24
3.1	Access to and Work in Operational Premises, Underground Chambers and Confined Spaces	24

		Page
3.2	Access to and Work in Fire Protected Areas	25
3.3	Climbing, etc. of Poles, Towers and High Structures	25
3.4	Access to High Voltage Apparatus and Conductors	26
3.5	High Voltage Switching	26
3.6	Records	27
3.7	Failure of Supply	28
3.8	Use of Voltage Testing Devices	28
3.9	Excavation near Live Cables	28
3.10	Use of Mobile Plant and Equipment Near Overhead Lines	28
SECTI	ON 4 - SAFETY PRECAUTIONS FOR WORK ON OR NEAR HIGH VOLTAGE SYSTEMS	29
4.1	General Requirements	29
4.2	Isolation of Apparatus and Conductors	30
4.3	Earthing	31
4.4	Approach to Exposed Live High Voltage Conductors or Insulators Supporting Them	33
4.5	Work in Substations and Switching Stations Containing Exposed Live High Voltage Conductors	35
4.6	Permits-to-Work	37
4.7	Sanctions-for-Test	38
4.8	Limitations-of-Access	39

		Page
SECTI	ON 5 - PROCEDURES FOR WORK ON PARTICULAR ITEMS OF PLANT, APPARATUS OR CONDUCTORS	40
5.1	General Safety Precautions	40
5.2	Remotely and Automatically Controlled Equipment	41
5.3	Withdrawable Apparatus	41
5.4	Busbar Spouts, Busbars and Busbar Connections of Multi-Panel Switchboard	41
5.5	Feeder Spouts and Connections, Voltage Transformer Spouts and Connections and Single Panel Busbar Spouts and Connections	43
5.6	High Voltage Apparatus and Plant Operated by or Containing Compressed Air or Other Gases or Operated by Hydraulic Power	45
5.7	Transformers	46
5.8	High Voltage Static Capacitors	47
5.9	High Voltage Cables	47
5.10	High Voltage Overhead Lines – General	48
5.11	Single or Multiple Circuit High Voltage Overhead Lines Without Keyed Flag Brackets and With All Conductors Dead	51
5.12	Double Circuit High Voltage Overhead Lines without Keyed Flag Brackets and With One Circuit Live	52
5.13	Single Circuit High Voltage Overhead Lines With Keyed Flag Brackets	53
5.14	Double Circuit High Voltage Overhead Lines With Keyed Flag Brackets and With One Circuit Live	53
5.15	High Voltage Overhead Lines With More than Two Circuits with One or More Circuits Live	54

			Page
SECTIO		SAFETY PRECAUTIONS FOR HIGH VOLTAGE LIVE LINE WORK ON HIGH VOLTAGE OVERHEAD LINES	55
6.1	Autho	risation	55
6.2	Live L	ine Tools and Equipment	55
6.3	Gene	ral Safety Precautions	56
SECTIC		SAFETY PRECAUTIONS FOR THE TESTING OF HIGH VOLTAGE APPARATUS	58
7.1	Gene	ral	58
7.2	Work	under the Terms of a Sanction-for-Test	58
7.3	Testin	ng of High Voltage Apparatus	58
SECTIC	_	SAFETY PRECAUTIONS AND PROCEDURES FOR WORK ON LOW VOLTAGE SYSTEMS	60
8.1	Gene	ral	60
8.2		ral Requirements for Work on Dead oltage Apparatus and Conductors	61
8.3		onal Precautions for Work on Dead oltage Cables	62
8.4		onal Precautions for Work on Dead oltage Overhead Lines	62
8.5		on Live Low Voltage Apparatus and uctors	63
8.6		onal Precautions for Work on Live oltage Cables	63
8.7		onal Precautions for Work on Live oltage Overhead Lines	64

		Page
8.8	Application of High Voltage Rules to Work on Low Voltage Apparatus and Conductors	64
8.9	Testing and Adjustment on Low Voltage Apparatus	64
SECTIO	ON 9 - RESPONSIBILITIES OF PERSONS	
9.1	General	65
9.2	Competent Persons	66
9.3	Authorised Persons	67
9.4	Senior Authorised Persons	68
9.5	Control Engineers	69
APPEN	IDICES	
Α	Model Form of Permit-to-Work	70
В	Model Form of Sanction-for-Test	73
С	Model Form of Limitation-of-Access	76
D	Working and Access Clearances	78
Е	Revisions	86

#### **POLICY**

#### **P1**

<u>Electricity Company's Systems</u> and associated Plant and Apparatus for the distribution of electrical energy, at voltages up to and including 400 kV, <u>are designed</u> such that they may be operated safely when <u>Approved</u> operational procedures are followed correctly. However, when <u>Switching</u> for operational purposes, or when work such as maintenance, testing and repair has to be carried out or when, particularly, **Systems** and associated Plant and Apparatus have to be taken temporarily out of normal operational use, it is necessary for the MDSR and related documents and procedures to be applied, so as to ensure the health and safety of all who are liable to be affected by any <u>Danger</u> that might arise. The MDSR, as read with related documents and procedures, are based on the principle that they should state what should be done to ensure that specified work or activity may be carried out without <u>Danger</u> so far as is reasonably practicable. The <u>Dangers</u> that can arise are two-fold:

- (i) inherent <u>Dangers</u> from distribution **Systems, Plant** and **Apparatus**, which are covered by the MDSR; and
- (ii) general <u>Dangers</u> associated with the work as it proceeds including, in addition to the work process, <u>Dangers</u> from access and egress, the place of work and the working environment (<u>these</u> <u>Dangers</u> may be of a different kind, and under different control, from the inherent <u>Dangers</u> in (i) above and may not be specifically covered by the MDSR).

### **P2**

In the implementation of the MDSR, related documents and procedures, specified methods of work, and other forms of local instruction, management **Shall** allocate responsibility for the achievement of health and safety from the inherent **Dangers** mentioned in (i) above during the various stages of work or activity. Management **Shall** also carry out a suitable and sufficient risk assessment, issue instructions and allocate responsibility for dealing with the general **Dangers** mentioned in (ii) above where such **Dangers** are not already specifically covered in these MDSR or associated Approved Procedures or Codes of Practice.

#### **P3**

It is **Electricity Company** policy that the persons in charge of the various stages of the work or activity **Shall** have the appropriate competence and written authority and **Shall** understand the MDSR, related documents and procedures, the methods of work and any local instructions. Such persons **Shall** understand the **Dangers** that might arise and the precautions to be taken over the whole period of the work or activity. **Electricity Company** policy requires that all persons at work are adequately instructed and supervised and are competent to avoid **Danger**, according to the circumstances of the work they are doing. It is also **Electricity Company** policy that the relevant legal requirements, the MDSR and other required health and safety precautions are observed at all times.

#### **MODEL DISTRIBUTION SAFETY RULES**

#### **SECTION 1**

#### **GENERAL PROVISIONS**

#### 1.1 SCOPE AND APPLICATION OF THE MODEL DISTRIBUTION SAFETY RULES

These MDSR apply to distribution and transmission **Systems** up to and including 400 kV and to associated **Plant** and **Apparatus** under the ownership or control of the **Electricity Company** under whose authority they have been issued. They, or equivalent Safety Rules, **Shall** normally be the only Rules applicable to such **Systems**, **Plant** and **Apparatus** and **Shall** be applied, in accordance with management instructions, together with related documents and procedures, for the whole course of the work for which they are intended.

#### 1.2 OTHER SAFETY RULES, RELATED DOCUMENTS AND PROCEDURES

In addition, or as an alternative, to the application of these MDSR and related documents and procedures, other rules, documents and procedures issued by the **Electricity Company**, or by other authorities, **Shall** be complied with in accordance with management instructions. Whereas the Appendices to these MDSR are not, in themselves, individual Distribution Safety Rules, they **Shall** be read in conjunction with the Rules to which they relate. As such, the Appendices form important supporting information for the implementation of the MDSR.

It Shall be appreciated that Electricity Company Systems have interfaces with other Systems, e.g. Customer owned Systems, Independent Distribution Network Operator Systems, Transmission Network Operator Systems, other Distribution Network Operator Systems, etc. It is common and possible for interfacing Systems to have different ownership and, therefore, each Electricity Company Shall ensure effective communication, collaboration and coordination of interface activities to help avoid Danger.

Where an appropriate written agreement exists between an **Electricity Company** and a <u>Third-Party</u>, the employees of that <u>Third-Party</u> may carry out work and operate on the Transmission and / or Distribution **Systems** under the control and ownership of the respective **Electricity Company**. The employees of the <u>Third-Party</u> may carry out work and operate in accordance with other rules and procedures, provided that this approach complies fully with the detail of the written agreement between the **Electricity Company** and the <u>Third-Party</u>.

Safety precautions required across control / ownership boundaries **Shall** be carried out and documented in accordance with **Approved** procedures. Such procedures **Shall** be agreed between the controller / owner of the other **System** and the **Electricity Company** and **Shall** be made known to the staff concerned. In all cases these MDSR and related documents and procedures **Shall** be used as a guide to safe working.

### 1.3 INFORMATION, INSTRUCTION AND TRAINING

Arrangements **Shall** be made by the **Electricity Company** to ensure:

- (i) that all employees concerned are adequately informed as to:-
  - the risks to their health and safety as identified by risk assessment;
  - the preventative and protective measures to be taken;
  - the procedures to be followed in the event of serious and imminent **Danger**;
  - the risks arising from the activities of any other employer and/ or employee.
- (ii) that adequate levels of supervision of its employees and those under its control are provided.
- (iii) that all employees concerned are adequately informed and instructed as to the **Systems**, **Plant** and **Apparatus** which are affected by a particular operation or work (whether or not they are owned or operated by the **Electricity Company**) and which legal requirements, Safety Rules, related documents and procedures **Shall** apply;
- (iv) that other persons who are not employees, but who are carrying out work or operations on behalf of the **Electricity Company** and <u>might</u> be exposed to **Danger** during their operations or work, also receive adequate information and instruction;
- (v) that the capabilities of employees are taken into account in allocating tasks; and
- (vi) that employees are provided with adequate health and safety training and re-training.

# 1.4 ISSUE OF MODEL DISTRIBUTION SAFETY RULES

A copy of these MDSR, and, as appropriate, related documents and procedures **Shall** be issued to such employees of the **Electricity Company** and such other persons as the **Designated Engineer** may determine. Such employees and other persons **Shall** sign a receipt for a copy of these MDSR, related documents and procedures (and any amendments there to) and **Shall** keep them in good condition and have them available for reference as necessary when work is being carried out under these MDSR.

#### 1.5 VARIATION OF MODEL DISTRIBUTION SAFETY RULES

Individual Member Companies may vary the MDSR as required to suit their individual circumstances. Such variations **Shall** be **Approved** by the individual company's **Designated Engineer**.

# 1.6 SPECIAL PROCEDURES

Work on or testing of **Apparatus**, **Conductors** or **Plant** to which these MDSR cannot be applied, or for special reasons should not be applied, **Shall** be carried out in accordance with an **Approved** procedure. Such a procedure **Shall** ensure that the safety requirements of these MDSR are satisfied in some other way.

#### 1.7 OBJECTIONS

When any person receives instructions regarding the operation of, or work upon the **Electricity Company's Systems**, and associated **Plant** and **Apparatus**, they **Shall** report any objections on safety grounds to the carrying out of such instructions to the **Persons** issuing them, who **Shall** then have the matter investigated and, if necessary, referred to a higher authority for a decision before proceeding.

#### 1.8 REPORTING OF ACCIDENTS AND DANGEROUS OCCURRENCES

Persons Shall comply with any Electricity Company procedures for the statutory reporting of accidents and dangerous occurrences. In addition, all electrical accidents, electrical dangerous occurrences and such other accidents and dangerous occurrences involving the Electricity Company's High Voltage Systems or associated Plant and Apparatus, Shall be reported immediately to the appropriate Control Engineer in accordance with Approved procedures. In the case of accidents and dangerous occurrences involving Low Voltage Systems or associated Plant or Apparatus, these Shall be reported immediately in accordance with Approved procedures.

#### 1.9 DUTIES

**Electricity Companies** as employers, have a duty to comply with the provisions of the Health and Safety at Work etc. Act 1974, the Electricity at Work Regulations 1989, and other relevant statutory provisions. Additionally, authoritative guidance is available from the Health and Safety Executive and other sources.

**Electricity Companies'** employees also have a duty to comply with the provisions of the Health and Safety at Work etc. Act 1974, the Electricity at Work Regulations 1989 and with other relevant statutory provisions.

In addition to these statutory duties and any other duties separately allocated to them, all **Persons** who may be concerned with the operation of, or work upon, distribution and transmission **Systems** and associated **Plant** and **Apparatus Shall** be conversant with, and comply with, those MDSR relevant to their duties and related documents and procedures. Ignorance of legal requirements, or of Safety Rules and related documents and procedures, **Shall** not be accepted as an excuse for neglect of such duties.

If any **Person** has any doubt as to any of these duties they **Shall** report the matter to a higher authority for advice before proceeding with work, i.e. if you are not sure, stop and ask for help.

# 1.10 USE AND WEARING OF SAFETY EQUIPMENT AND PROTECTIVE CLOTHING

Where any work under these MDSR and related documents and procedures takes place, appropriate safety equipment and protective clothing of an **Approved** type **Shall** be issued and used in accordance with management instructions. At all times employees are expected to wear sensible clothing and footwear having regard to the work being carried out.

# 1.11 TREATMENT FOR ELECTRIC SHOCK

All persons who may be concerned with the operation of, or work upon, the **Electricity Company's Systems**, and associated **Plant** and **Apparatus**, **Shall** be trained in and be conversant with the treatment of electric shock.

#### **SECTION 2**

#### **DEFINITIONS**

#### **APPARATUS**

Any item of electrical machinery or equipment in which **Conductors** are used, or supported, or of which they form part.

#### **APPROVED**

Sanctioned by the **Designated Engineer** in order to satisfy\_in a specified manner\_the requirements of any or all of these MDSR.

#### **DESIGNATED ENGINEER**

The person appointed by the **Electricity Company** to be responsible for the application of these MDSR.

#### **CONDUCTOR**

An electrical conductor arranged to be electrically connected to a **System**.

#### **CONTROL ENGINEER**

A **Control Engineer** or an appropriate "Control Person" recognised by the **Electricity Company** being one of the following:

#### **DISTRIBUTION CONTROL ENGINEER**

In the case of a centrally controlled **System** the **Control Engineer** at the **Electricity Company's** Control Centre;

# **FIELD CONTROL ENGINEER**

In the case of a locally controlled **System** the engineer specifically deputed to exercise the function of control of such a **System**, in accordance with an **Approved** procedure.

#### **DANGER**

A risk to health or of bodily injury.

#### DEAD

At or about zero voltage and disconnected from any Live System.

### **EARTHING**

#### **EARTH**

The conductive mass of the Earth, whose electric potential at any point is conventionally taken as zero.

#### **EARTHED**

Connected to **Earth** through switchgear with an adequately rated earthing capacity or by **Approved** earthing leads.

#### **CIRCUIT MAIN EARTH**

Earthing equipment of **Approved** type applied before the issue of, and at a position recorded in a **Safety Document**.

#### ADDITIONAL EARTH

Earthing equipment of **Approved** type which is applied after the issue of a **Safety Document** (for example an **Earth** applied at a point of work).

### **ELECTRICITY COMPANY**

Those licence holders, <u>Transmission Network Operators</u>, <u>Distribution Network Operators</u>, <u>Independent Network Operators</u>, <u>etc</u>; who are members of the ENA and have signified their intention to use these MDSR.

#### HIGH VOLTAGE LIVE LINE WORK

Work in an **Approved** manner on the **Conductors** or **Apparatus** of a **High Voltage** overhead line with the **Conductors Live**.

#### **ISOLATED**

Disconnected from associated **Plant, Apparatus** and **Conductors** by an **Isolating Device** in the isolating position, or by adequate physical separation, or sufficient gap.

#### **ISOLATING DEVICE**

A device for rendering **Plant** and **Apparatus Isolated**.

#### **KEY SAFE**

A device of an **Approved** type for the secure retention of keys.

#### LIVE

Electrically charged.

#### **NOTICES**

# **CAUTION NOTICE**

A notice in **Approved** form prohibiting unauthorised interference, with such additional **Approved** words as the **Electricity Company** may determine.

#### **DANGER NOTICE**

A notice in **Approved** form reading "**Danger**" with such additional **Approved** words as the **Electricity Company** may determine.

PERSON, being one of the following:

# **COMPETENT PERSON**

A **Person** recognised by the **Electricity Company** as having sufficient technical knowledge and experience to enable them to avoid **Danger** and who may be nominated to receive and clear specified **Safety Documents** and **Shall** be appointed in writing.

#### **AUTHORISED PERSON**

An experienced **Competent Person** with appropriate technical knowledge and ability who has been appointed in writing by the **Electricity Company** to carry out specified duties which may include authority to issue and cancel **Limitations-of-Access** and/or to receive **Sanctions-for-Test**.

#### **SENIOR AUTHORISED PERSON**

An **Authorised Person** who has been appointed in writing by the **Electricity Company** to carry out specified duties, including the issue and cancellation of **Safety Documents**.

#### **PLANT**

Mechanical plant including all machinery and equipment not elsewhere defined as **Apparatus**.

#### SAFETY DISTANCE AND WORKING AND ACCESS CLEARANCE

#### SAFETY DISTANCE

The distance from the nearest **High Voltage** exposed **Conductor** not **Earthed** or from an insulator supporting a **High Voltage Conductor**, which must be maintained to avoid **Danger**. (See Diagram 1 in Rule 4.4.1.).

#### **WORKING AND ACCESS CLEARANCE**

The distance to be maintained from the nearest **Live** exposed **High Voltage Conductor** as specified in these MDSR to ensure observance of the **Safety Distance** for work on or near **Systems**.

# **SAFETY DOCUMENTS** being one of the following:

#### LIMITATION-OF-ACCESS

A **Safety Document** of a format indicated in these MDSR which defines the limits and nature of work which may be carried out when verbal instructions are not considered sufficient for that purpose, and where a **Permit-to-Work** or **Sanction-for-Test** is not applicable.

# **PERMIT-TO-WORK**

A **Safety Document** of a format indicated in these MDSR specifying the **High Voltage Apparatus** which has been made safe to work on and the work which is to be carried out.

#### **SANCTION-FOR-TEST**

A **Safety Document** of a format indicated in these MDSR specifying the **High Voltage Apparatus** which has been made safe for the testing described in the **Safety Document** to proceed and the conditions under which the testing is carried out.

NOTE: Model Safety Documents are reproduced in Appendices A, B and C.

#### **SAFETY LOCK**

A lock used exclusively for **Approved** purposes (such as for locking-off the points at which the circuit can be energised) that lock being different from all other standard locks used on **Systems**.

#### **SUPERVISION**, being one of the following:

#### **IMMEDIATE SUPERVISION**

**Supervision** by a **Person** (having adequate technical knowledge, experience and competence) who is continuously available at the location where work or testing is in progress, and who attends the work area as is necessary for the safe performance of the work or testing.

#### PERSONAL SUPERVISION

**Supervision** by a **Person** (having adequate technical knowledge, experience and competence) such that they are at all times during the course of the work or testing, continuously observing and in the presence of the person(s) being supervised, with the ability and competence to directly intervene.

Supervision at ground level provided for person(s) positioned at height is considered to be **Personal Supervision** when the supervisor at ground level maintains verbal and visual communication with the person(s) being supervised.

#### **SWITCHING**

The operation of circuit\_breakers, isolators, disconnectors, fuses or other methods of making or breaking an electrical circuit and/or the application and removal of **Circuit Main Earths**.

#### **SYSTEM**

An electrical system in which **Conductors** and **Apparatus** are electrically connected to a common source of supply.

#### **VOLTAGE CATEGORIES**

Based on the Electricity Safety, Quality and Continuity Regulations 2002 (as amended)

#### LOW VOLTAGE (LV)

A voltage not exceeding 1000 volts AC or 1500 volts DC.

#### **HIGH VOLTAGE (HV)**

A voltage exceeding 1000 volts AC or 1500 volts DC.

#### **WORKING PARTY**

Either the persons under the **Supervision** of a **Competent or Authorised Person** (who **Shall** themselves be a member of the working party) or a **Competent or Authorised Person** when working alone.

# SHALL

Where '**Shall**' is used in these MDSR with no qualification, this indicates a mandatory requirement with no discretion permitted and no judgement to be made.

This can be qualified by either 'where practicable' or 'reasonably practicable'.

Where '**Shall**' is qualified only by the word 'practicable' a slightly less strict standard is imposed. It means that where it is possible to achieve in the light of current knowledge and invention, but bearing in mind the hazards associated with the work to be undertaken, then the requirement must be met. One is not allowed to avoid the requirement on the grounds of difficulty, inconvenience or cost.

When '**Shall**, where reasonably practicable' is used to qualify a requirement then a judgement must be made as to what is reasonable, taking into account the magnitude of the risk on one hand and the cost, time and trouble, or effort necessary for averting the risk on the other hand.

#### **GENERAL SAFETY**

The control and management of risks posed by hazards in the working environment which are not covered by the MDSR.

# **DISTRIBUTED ENERGY RESOURCES**

Small scale electricity generation, flexible demand or storage units (typically in the range of 3 kW to 50 MW) located within the electricity distribution network and connected to the **System**. These can be owned and operated by licence holders or Third-Parties and are connected to the **System** through agreement with the distribution licence holder.

#### **SECTION 3**

#### **GENERAL SAFETY PRECAUTIONS**

#### **3 GENERAL SAFETY**

In addition to all other requirements specified in these MDSR the safety of persons at work <u>Shall</u> also be achieved by maintaining at all times **General Safety** at and in the vicinity of the place of work. Before work or testing commences the **Person** in charge of the **Working Party <u>Shall</u>** ensure that safety precautions are taken to establish **General Safety** at and in the vicinity of the workplace. This **Person <u>Shall</u>** ensure that at all times during the work or testing that **General Safety** arrangements are maintained and that other work areas are not adversely affected by the activities for which they are responsible. The discharging of responsibilities for **General Safety** will be achieved as part of the normal pattern of management delegation and control by ensuring that all activities are carried out in accordance with appropriate instructions and guidance.

- 3.1 ACCESS TO AND WORK IN OPERATIONAL PREMISES, UNDERGROUND CHAMBERS, CONFINED SPACES AND VESSELS CONTAINING OIL OR OTHER FLAMMABLE OR TOXIC SUBSTANCES
- **3.1.1** No person **Shall**, without proper authority, enter or have access to any operational premises such as any control room, substation, switching station or underground chamber belonging to, or wholly under the control of the **Electricity Company.**
- **3.1.2.** Access to confined spaces such as underground chambers, cable tunnels and indoor substations with restricted access or egress **Shall** be gained in accordance with an **Approved** procedure.
- **3.1.3.** Access to vessels recently emptied of flammable or toxic substances, **Shall** only be allowed in accordance with an **Approved** procedure which includes provision to expel all dangerous vapours and substances.
- **3.1.4.** Work involving the application of heat or the use of exposed flames, in the vicinity of open vessels containing or having recently contained flammable substances, **Shall** be prohibited until all practicable steps have been taken, in accordance with an **Approved** procedure, to prevent **Danger**.

#### 3.2 ACCESS TO AND WORK IN FIRE PROTECTED AREAS

#### 3.2.1 AUTOMATIC CONTROL

Unless alternative **Approved** procedures apply because of special circumstances, then before access to, work or other activities are carried out in any enclosure protected by automatic fire extinguishing equipment:

- (a) the automatic control **Shall** be rendered inoperative and the equipment left on <u>manual</u> control and locked where practicable. A **Caution Notice Shall** be attached;
- (b) precautions taken to render the automatic control inoperative and the conditions under which it may be restored **Shall** be noted on any **Safety Document** or written instruction issued for access, work or other activity in the protected enclosure; and
- (c) the automatic control **Shall** be restored immediately after the persons engaged on the work or other activity have withdrawn from the protected enclosure.

#### 3.2.2 PORTABLE FIRE EXTINGUISHERS

Only **Approved** portable fire extinguishers **Shall** be available and used in the vicinity of **Live Apparatus** and **Conductors**. In the handling of fire extinguishers, the appropriate **Safety Distances** specified in Rule 4.4 **Shall** be maintained. After the discharge of portable fire extinguishers in an enclosed space, personnel **Shall** leave the space until the precautions set out in Rule 3.2.3 have been taken.

# **3.2.3 GENERAL**

After any explosion or fire, or after the discharge of fire extinguishers in an enclosed space, either the space **Shall** be adequately ventilated before entry of personnel or **Approved** breathing apparatus and, where necessary, **Approved** safety harnesses **Shall** be worn by persons specially trained in their use. Such breathing apparatus and safety harnesses **Shall** be worn in any case of doubt.

#### 3.3 ACCESS TO OR WORKING ON POLES, TOWERS AND HIGH STRUCTURES

- **3.3.1** Before any pole is accessed or worked on, it **Shall** be tested in an **Approved** manner. No pole badly impaired by decay or damage or whose stability is in doubt **Shall** be accessed or worked on until it has been supported by **Approved** means. The pole **Shall** then either be climbed by only one person at a time or access to the top of such pole **Shall** be by **Approved** means independent of the pole.
- **3.3.2** All **Persons** gaining access to and during work on towers, poles and high structures **Shall** make proper use of **Approved** safety equipment and **Shall** be in visual range of another **Person**, in a position to immediately render effective assistance, where necessary. All **Persons** concerned **Shall** be fully conversant with **Approved** rescue procedures. Unaccompanied access is allowed for **Switching** or testing when it is of limited duration and is covered by an **Approved** procedure.
- **3.3.3** Gates and devices to prevent climbing of towers, gantries <u>and structures</u> that support **High Voltage Conductors Shall** always be kept secured in an **Approved** manner and access **Shall** be controlled by an **Authorised Person** or **Competent Person** in receipt of an appropriate **Safety Document** or to an **Approved** procedure.

#### 3.4 ACCESS TO HIGH VOLTAGE APPARATUS AND CONDUCTORS

#### 3.4.1 HIGH VOLTAGE STRUCTURES AND OUTDOOR COMPOUNDS

Guards on access ladders, barriers, or doors <u>and</u> gates on or in outdoor compounds preventing access to <u>Live High Voltage Conductors Shall</u> be kept secured in an <u>Approved</u> manner and access <u>Shall</u> be in accordance with <u>Approved</u> procedures.

#### 3.4.2 HIGH VOLTAGE CHAMBERS, CUBICLES AND CELLS

Barriers, doors or gates preventing access to totally enclosed chambers, cubicles and cells containing **Live High Voltage Conductors Shall**, where the facility exists, be kept locked and the keys **Shall** be accessible only to an **Authorised Person**.

#### 3.4.3 SPOUT SHUTTERS ON HIGH VOLTAGE SWITCHGEAR

All spout shutters not required for immediate work or operation **Shall**, if the spouts are not otherwise made inaccessible, be locked shut and the keys **Shall** only be accessible to an **Authorised Person**.

#### 3.5 HIGH VOLTAGE SWITCHING

- **3.5.1** No **High Voltage Switching Shall** be carried out other than by an **Authorised Person** or by a **Competent Person** acting under the **Personal Supervision** of <u>an</u> **Authorised Person**. No such **Switching Shall** be carried out without the authority of the appropriate **Control Engineer**, except in cases of emergency, or other **Approved** cases, which may include **Switching** by remote control by a **Control Engineer**.
- **3.5.2** When a **Control Engineer** gives authority for **High Voltage Switching** to be carried out they **Shall** communicate directly with the **Person** who is to carry out the **Switching**. Where, for special reasons, direct communication is not possible, an **Approved** procedure **Shall** be followed. Any **Person** who is to carry out **High Voltage Switching Shall** have an **Approved** record of the **Switching** instruction available at the point of **Switching**.
- **3.5.3** Before any **High Voltage Switching** is carried out on any **System** which <u>might</u> affect another **System**, the **Control Engineer** authorising the **Switching Shall** communicate with the **Control Engineer** of the other **System** and the **Switching Shall** be agreed between them and recorded by all **Control Engineers** concerned.
- **3.5.4** Where **High Voltage Switching** is to be carried out for the purpose of issuing a **Safety Document** and there are two or more control functions involved then, in the absence of a standing agreement for such matters, the **Control Engineers** concerned **Shall** agree on the **Person** who **Shall** be in control of the part of the **System** to be **Isolated** and who **Shall** be responsible for giving consent to the issuing of a **Safety Document**. Such agreement between the **Control Engineers Shall** be recorded by each **Control Engineer**.

- **3.5.5** Where there are special requirements to be complied with before, during or after **High Voltage Switching** operations, **Approved** procedures **Shall** apply and special provision **Shall** be made to ensure that the **Control Engineers**, the operators and others affected are aware of their responsibilities.
- **3.5.6 High Voltage Switching** with the **Control Engineer's** authority **Shall** be carried out without unnecessary delay. Completed **Switching** operations **Shall** be confirmed to the **Control Engineer** as agreed and without unnecessary delay, by <u>an</u> **Approved** means.

Emergency **Switching** (in accordance with <u>Rule</u> 3.5.1) **Shall** be reported to the **Distribution Control Engineer** without unnecessary delay. The circumstances necessitating such **Switching Shall** be explained at that time.

- **3.5.7** All switchgear operations **Shall**, so far as reasonably practicable, be planned and completed in accordance with the following hierarchy:
  - (i) Remotely via remote control facilities;
  - (ii) Remotely on site via control panels in a different room to the switchgear being operated;
  - (iii) Remotely via a control panel in the same room as the switchgear being operated;
  - (iv) Remotely via an Approved umbilical device or similar; or
  - (v) Via the operating facilities on the switchgear.

Switchgear (including associated equipment) which is to be operated locally on site **Shall** be visually inspected immediately before any **Switching** operation to check its condition is satisfactory. The switch to be operated **Shall** be visually checked to ensure that it is in the expected position prior to operating.

Following the intended operation, switchgear **Shall** be visually checked to ensure the anticipated position has been achieved and it has operated fully and correctly.

When switchgear shows any signs of distress, its condition **Shall** be reported immediately to the **Control Engineer** and it **Shall** be examined before a decision is made about further operation.

- **3.5.8** When operating switchgear mounted on a pole or other structure from ground level, the operator **Shall** wear **Approved** Personal Protective Equipment (PPE) and use such other equipment as may be **Approved**.
- **3.5.9** It is forbidden to undertake **Switching** by signal or pre-arranged understanding after an agreed interval of time.

#### 3.6 RECORDS

#### 3.6.1 MESSAGES

Messages by telephone or otherwise, relating to the operation of any **High Voltage System**, **Shall** be recorded by **Approved** means. Every such message **Shall** be read back to the sender to ensure that it has been accurately received, or confirmed back to the sender to ensure that it has been accurately received in accordance with an **Approved** procedure.

#### 3.6.2 RECORDING OF SWITCHING

The **Control Engineer Shall** ensure that a record is made of the time and particulars of all **High Voltage Switching** including any carried out by the **Control Engineer** by remote control.

#### 3.7 FAILURE OF SUPPLY

A failure of supply, from whatever cause, to or from any part of the **High Voltage System Shall** be immediately reported to the **Distribution Control Engineer**. During failures of supply all **Apparatus** and **Conductors Shall** be regarded as being **Live** unless **Isolated** and proved **Dead** by **Approved** means.

#### 3.8 USE OF VOLTAGE TEST DEVICES

Where voltage testing devices are used they **Shall** be of **Approved** type and such use **Shall** be in accordance with **Approved** procedures. Such devices **Shall** be tested in an **Approved** manner immediately before and after use or, where this is not reasonably practicable; they **Shall** be tested in accordance with **Approved** procedures.

#### 3.9 EXCAVATION NEAR LIVE CABLES

All damaged cables or cables with exposed **Conductors Shall** be treated as **Live** until identified and proved **Dead** by an **Approved** procedure.

When excavation work is carried out in proximity to **Live** cables by the **Electricity Company** or its contractors, the work **Shall** be done in accordance with an **Approved** procedure.

# 3.10 USE OF MOBILE PLANT AND EQUIPMENT NEAR OVERHEAD LINES

When an **Electricity Company** or its Contractors are working adjacent to overhead lines with mobile **Plant** and equipment which is capable of reaching within the **Safety Distance** of a **Live High Voltage Conductor**, or touching a **Live LV Conductor** the work **Shall** be done in accordance with an **Approved** procedure.

#### **SECTION 4**

#### SAFETY PRECAUTIONS FOR WORK ON OR NEAR HIGH VOLTAGE SYSTEMS

#### **4.1 GENERAL REQUIREMENTS**

All **High Voltage Apparatus** and **Conductors**, including those that are damaged or have faulted, **Shall** be treated as **Live** unless they have been made safe in accordance with Rule 4.1.1.

**4.1.1** Subject to the exceptions stated below and those expressly permitted by individual Rules, no person **Shall** undertake any repair, maintenance, cleaning, alteration or such work, on or within the **Safety Distance** of an exposed **Conductor** or on any part of a **High Voltage System** unless such parts of the **System** are:

- (a) **Dead**;
- (b) **Isolated** and all practicable steps taken to lock off from all points of supply, including voltage and auxiliary transformers, common neutral earthing equipment and other sources from which the **Apparatus** and **Conductors** may become **Live**, and **Caution Notices** fixed at all points of isolation;
- (c) connected to **Earth** by **Approved** means at all points of disconnection of **High Voltage** supply from the **System** or between such points and the point(s) of work;
- (d) screened where necessary to prevent **Danger** and **Danger Notices** attached to **Apparatus** containing **Live Conductors** and attached adjacent to other **Live Conductors**;
- (e) identified at the point of work by **Approved** means; and
- (f) released for work and the measures taken under this <u>Rule</u> are formally communicated to the Working Party, using an Approved procedure which involves the issue of appropriate Safety Documents which Shall not be issued unless the issuer and the recipient are fully conversant with the precise parts of the Systems, Apparatus and Conductors to be worked upon, the nature and also the extent of the work to be done and the safety precautions to be taken.

It is the duty of the **Person** issuing the appropriate **Safety Document** to ensure compliance with the foregoing provisions in the correct sequence.

# **EXCEPTIONS**

- (i) Work such as cleaning and painting of Earthed metal enclosures, connections or disconnections of circuits to or from Live High Voltage Systems, Live line testing and Live insulator washing may be carried out but only in accordance with Approved procedures;
- (ii) **High Voltage Live Line Work** on **High Voltage** overhead lines may be carried out but only in accordance with Section 6 of these MDSR;

- (iii) Where the design of **Apparatus** precludes strict compliance with all the requirements of Rule 4.1.1 the work **Shall** be carried out in accordance with an **Approved** procedure or to the <u>specific</u> <u>written instruction</u> of a **Senior Authorised Person**, and after agreement with the **Distribution Control Engineer**, to ensure that safety is achieved in another way. Such work **Shall** be carried out under the **Personal Supervision** of a **Senior Authorised Person**;
- (iv) Where work will proceed at a single point on an overhead line, and where that work will not interfere with the continuity of the **Conductors**, one **Circuit Main Earth** applied at the point of work is acceptable; and
- (v) Where work is carried out on a **High Voltage** overhead **System** and where it is not reasonably practicable to isolate all connected consumers in accordance with <u>Rule 4.1.1(b)</u>, an **Additional Earth Shall** be provided and maintained between that consumer and the point of work unless a **Circuit Main Earth** is provided in that position.

#### 4.2 ISOLATION OF APPARATUS AND CONDUCTORS

**4.2.1** No isolation or reconnection of **High Voltage Apparatus** or **Conductors Shall** be initiated except with the sanction of the **Control Engineer**.

#### **4.2.2 SAFETY LOCKS**

- (a) Where a locking facility exists Safety Locks Shall be used to lock open all switchgear at points where the circuit on which work is to be carried out could be energised. The keys for such locks Shall be kept in a Key Safe, in the possession of a Senior Authorised Person or in accordance with an Approved procedure.
- (b) Details of the isolation referred to in Rule 4.2.1 and deposit of **Safety Lock** keys associated with the isolation, **Shall** be recorded at centres specified in **Approved** procedures.

#### 4.2.3 FUSES OR LINKS

When the circuit on which work is to be carried out is controlled only by fuses or links, the fuses, links (and carriers) **Shall** be removed and kept in a safe place which may include custody by the **Person** responsible for issuing the **Safety Document**. Where the removal could increase the risk of third-party interference or inadvertent contact with **Live Conductors**, consideration **Shall** be given to insertion of **Approved** blanking devices. Where such removal is not practicable, **Approved** procedures to ensure safety **Shall** be followed.

### **4.2.4 CAUTION NOTICES**

Caution Notices Shall be fixed at all points of isolation and secured with a Safety Lock where reasonably practicable.

#### 4.3 EARTHING

- **4.3.1** When **High Voltage Apparatus** and **Conductors** are to be discharged and **Earthed** in accordance with Rule 4.1.1(c) it **Shall** be done:
  - (a) where reasonably practicable by the use of a circuit\_breaker or earthing switch provided for the purpose to make the earthing connection. When the circuit\_breaker is used, the trip feature Shall normally be rendered inoperative before closing, unless this is not practicable when it Shall be done afterwards. After closing, the circuit\_breaker or earthing switch Shall be locked in the Earthed position, so that it remains inoperative while it is the Circuit Main Earth; or
  - (b) where (a) is not reasonably practicable or not applicable, the **High Voltage Apparatus** and **Conductors Shall** be checked by means of an **Approved** voltage testing device or other **Approved** means to verify that they are not **Live**, and may then be discharged and **Earthed** by an earthing lead applied by means of an **Approved** earthing pole or other **Approved** appliance.
  - (c) in addition to the requirements in sections (a) and (b) above the first **Earth** applied to, and the last **Earth** removed from a circuit **Shall** where reasonably practicable be achieved using a circuit-breaker or earthing switch provided for that purpose. It is not normally considered reasonably practicable to disrupt electricity supplies in order to meet these requirements.

#### 4.3.2 EARTHING LEADS AND CONNECTIONS

Earthing leads and associated clamps **Shall** be of <u>an</u> **Approved** type and of adequate capacity for the duty at the point of application. They **Shall** be adequately maintained and always examined immediately prior to use.

# 4.3.3 PROCEDURE FOR THE USE OF EARTHING LEADS

Subject to Rule 4.3.1 the general procedure to be followed when using earthing leads **Shall** be as follows:

- (a) the circuit **Shall** be verified that it is not **Live** and, where practicable, checked by means of an **Approved** voltage testing device or other **Approved** means;
- (b) earthing leads Shall be connected to Earth before being connected to the phase Conductors. They Shall be connected to the phases by means of an Approved earthing pole or other Approved appliance. Care Shall be taken to ensure that good contact is made and that earthing leads are clearly visible;
- (c) all phases **Shall** be **Earthed**, even if work is to be carried out only on one phase;
- (d) earthing leads Shall not be applied in any cell or compartment in which there is any exposed metal Live at High Voltage which might be a source of Danger. Earthing leads Shall be applied in such a manner that they remain clearly visible so far as reasonably practicable;
- (e) when earthing leads are being removed each one Shall be disconnected from its phase Conductor by means of an Approved earthing pole or other Approved appliance before it is removed from the Earth connection;

(f) for the purpose of earthing on spout contacts of metal-enclosed switchgear, only **Approved** appliances **Shall** be used. The insertion of the hand or any tool into contact spouts for this purpose is forbidden;

# **4.3.4 CIRCUIT MAIN EARTHS**

- (a) Operation
  - No **High Voltage** earthing switch **Shall** be operated or **Circuit Main Earth** connected or disconnected except with the consent of the **Control Engineer** (or under the terms of a **Sanction-for-Test** or under **5.1.2** or **5.5.4**(i)). Where a locking facility exists, **Circuit Main Earths Shall** be secured by an **Approved** lock.
- (b) Recording of Circuit Main Earths Completed earthing operations Shall be confirmed to the Control Engineer as agreed and without unnecessary delay. The location of each Circuit Main Earth Shall be recorded on the Safety Document.
- (c) The **Control Engineer Shall** record in their log the time of application and the location of each **Circuit Main Earth** connection and the time of its removal except under the terms of a **Sanction-for-Test** or Rules 5.1.2 or 5.5.4 (i).

## 4.3.5 ADDITIONAL EARTHS

- (a) Additional Earths applied after the issue of a Permit-to-Work or Sanction-for-Test may only be attached or removed by the recipient of the Safety Document or a Competent Person under their Personal Supervision.
- (b) When the recipient of a **Permit-to-Work** clears and returns the **Permit-to-Work** to a **Senior Authorised Person** the recipient clearing the **Permit-to-Work Shall** ensure that the **Senior Authorised Person** is aware of the position of any **Additional Earths** that have not been removed.

# 4.4 APPROACH TO EXPOSED LIVE HIGH VOLTAGE CONDUCTORS OR INSULATORS SUPPORTING THEM

#### **4.4.1 SAFETY DISTANCES**

- (a) The **Safety Distances** (designated 'X' in Table 1 and Diagram 1 below) **Shall** be maintained at the respective **System** voltages between any part of a person or object and the nearest exposed **Live High Voltage Conductor**.
- (b) A distance of 300mm **Shall** also be maintained, at all **System** voltages, from the portion of insulators supporting **Live High Voltage Conductors** which is outside the appropriate **Safety Distance** from the **Conductors**.

**Table 1 - Safety Distances** 

Nominal System Vo	oltage	Safety Distance 'X'	
Up to and including		33kV	0.8m
Exceeding 33kV	but not exceeding	66kV	1.0m
Exceeding 66kV	but not exceeding	132kV	1.4m
Exceeding 132kV	but not exceeding	275kV	2.4m
Exceeding 275kV	but not exceeding	400kV	3.1m

NOTE: **Safety Distances** for **High Voltage** Direct Current **Systems** and **High Voltage** traction load supplies can be different to the distances provided above. Where applicable, **Electricity Companies Shall** provide these details in an **Approved** procedure.

# SAFETY DISTANCE 'X' (FROM LIVE HIGH VOLTAGE CONDUCTORS)

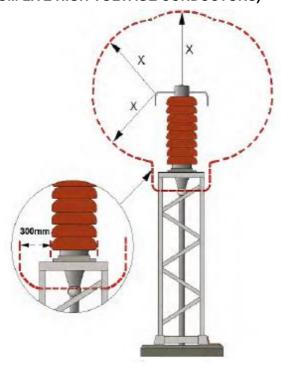


Diagram 1

#### 4.4.2 APPROACH OF PERSONS

- (a) Subject to the provisions of Rule 4.4.2 (b), and 4.4.2 (c), no person **Shall** allow any part of their body to approach exposed **High Voltage Conductors**, or insulators supporting such **Conductors**, within the **Safety Distances** specified in Rule 4.4.1 unless the **Conductors** have been made safe for work and a **Safety Document** issued as required by Rule 4.1.1.
- (b) When a **Person** is applying an **Approved** voltage testing device to **High Voltage Conductors** contained within the open spouts of metal-enclosed switchgear, it is allowable for those parts of the body required to perform the task to approach within the **Safety Distances** specified in Rule 4.4.1 subject to **Approved** procedures. **Approved** insulating gloves **Shall** be worn.
- (c) When **High Voltage Live Line Work** is being carried out in accordance with **Approved** Hot Glove Procedures, it is allowable for the body to approach within the **Safety Distances** specified in Rule 4.4.1.

#### 4.4.3 OBJECTS BEING HANDLED

- (a) When exposed High Voltage Conductors are not Isolated the only objects which Shall be caused to approach them, or insulators supporting them, within the Safety Distances specified in Rule 4.4.1 Shall be those Approved for High Voltage Live Line Work and Approved voltage testing devices.
- (b) When exposed **Conductors** are **Isolated** but not proved **Dead**, the only objects which **Shall** be caused to approach them, or insulators supporting them, within the **Safety Distances** specified in Rule 4.4.1 **Shall** be insulated devices **Approved** for **High Voltage Live Line Work** and **Approved** voltage testing devices.

#### 4.4.4 WORKING AND ACCESS CLEARANCES

Working and Access Clearances for use by Persons are specified in Appendix D.

<u>Taking account of the nature and location of the work, the hazards and the presence of persons, a</u>

<u>Senior Authorised Person may determine alternative, fit for purpose, Working and Access</u>

<u>Clearances whilst ensuring</u> the <u>Safety Distances</u> specified in Rule 4.4.1. are maintained both in respect of those persons present and the objects being handled.

# 4.5 WORK IN SUBSTATIONS AND SWITCHING STATIONS CONTAINING EXPOSED LIVE HIGH VOLTAGE CONDUCTORS

#### 4.5.1 WORK AREA

- (a) When work is to be carried out in a substation or switching station in which there are exposed Live High Voltage Conductors, the work area Shall be properly identified by a Senior Authorised Person. The work area Shall be defined as far as possible by the use of Approved barriers, chains or by other Approved means. These Shall be so arranged that the specified Working and Access Clearances, from the nearest exposed Live Conductor or supporting insulator to ground level or platform or access way which may be required to be used, are established.
- (b) The work area to be defined at ground level **Shall** only be that in which the work is to be carried out.

- (c) If the work cannot be carried out without leaving ground level or a platform or access way, the Working and Access Clearances Shall also be obtained from the nearest exposed Live High Voltage Conductor to the points from which work is actually carried out. In such cases access Shall only be by means of an Approved ladder or other Approved means in accordance with Rules 4.5.4 and 4.5.5. The climbing of structures to gain access is forbidden. In the case of terminal poles, or towers in substations, access Shall be in accordance with an Approved procedure.
- (d) If the work is such that the specified **Working and Access Clearances** are not sufficient to avoid **Danger** other suitable arrangements **Shall** be made.
- (e) The **Approved** barriers or chains **Shall** be clearly visible and **Shall** not be supported by any structure carrying electrical **Apparatus** or **Conductors** and **Shall** not carry any notice. At ground level the section so defined **Shall** be clearly distinguished in accordance with an **Approved** procedure. **Danger Notices Shall** be attached to adjoining **Apparatus** containing **Live Conductors** or adjacent **Conductor** supports at the limits of the work area.

#### 4.5.2 ACCESS TO THE WORK AREA

Where necessary to prevent **Danger** the access and egress ways to and from the work area **Shall** be clearly defined in an **Approved** manner.

#### 4.5.3 WORKING AND ACCESS CLEARANCES

The **Working and Access Clearances** required at the work area under Rule 4.5.1 **Shall** be as specified in Rule 4.4.4. (See also Appendix D – Diagram 4.)

# 4.5.4 USE OF PORTABLE LADDERS AND LONG OBJECTS WHERE THERE ARE EXPOSED LIVE CONDUCTORS

NOTE: For the purpose of this <u>Rule</u>, Long Objects <u>are</u> any tool or object which, by virtue of movement or improper use, <u>might</u> infringe the <u>Safety Distance</u>.

- (a) Portable ladders **Shall** be of **Approved** type and of no greater length than is required for the work involved.
- (b) Portable ladders and other long objects Shall not be used without the permission of a Senior Authorised Person, who Shall define the conditions of use to the Authorised Person in charge of the work. The movement and erection of such ladders and objects Shall then be carried out only under the Personal Supervision of the Authorised Person in charge of the work, and when moved at ground level they Shall be carried only in a horizontal position and as near to the ground as reasonably practicable.
- (c) Portable ladders provided to allow access to fixed ladders which terminate above ground level, and to provide access in other **Approved** cases, **Shall** be padlocked in position or otherwise secured by an **Authorised Person** while work is being carried out.
- (d) All portable ladders within substations or switching stations **Shall** be securely locked to a suitable anchorage when not in use.

# 4.5.5 THE MOVEMENT AND USE OF CRANES, SCAFFOLDS, MOBILE ELEVATED WORK PLATFORMS AND OTHER EQUIPMENT

- (a) When cranes, scaffolds, Mobile Elevated Work Platforms and other equipment and materials transported by vehicles or otherwise are taken into or out of a substation the route to be followed **Shall** be agreed by a **Senior Authorised Person**. The cranes or other equipment **Shall** be connected to the substation earthing **System** as soon as reasonably practicable.
- (b) The limits of operation of such equipment **Shall** be defined by a **Senior Authorised Person** to an **Authorised Person** who **Shall** be in charge of the work and thereafter the equipment **Shall** be erected or moved only within these limits under the **Personal Supervision** of the **Authorised Person**.

# 4.5.6 DANGER NOTICES, BARRIERS AND SCREENS

**Danger Notices**, barriers and screens **Shall** be fixed or moved only by, or under the **Personal Supervision** of a **Senior Authorised Person**.

# 4.5.7 ADVERSE WEATHER CONDITIONS

In the event or near approach of a lightning storm, work on exposed **Conductors** in outdoor substations or outdoor switching stations, or on **Apparatus** directly connected to exposed **Conductors**, **Shall** cease immediately where necessary to prevent **Danger**.

# 4.6 PERMITS-TO-WORK

# 4.6.1 AUTHORITY FOR ISSUE

- (a) A **Permit-to-Work Shall** be issued by a **Senior Authorised Person** before any work is carried out on any **Apparatus** or **Conductor**.
- (b) **Permits-to-Work Shall** only be issued with the authority of the **Control Engineer**, who **Shall** maintain an **Approved** record of the issue and cancellation of each **Permit-to-Work**.

## 4.6.2 PROCEDURE FOR ISSUE AND RECEIPT

- (a) A Permit-to-Work Shall be explained and issued to the Person in direct charge of the work, who after reading its contents and confirming that they understand it, and are conversant with the nature and extent of the work to be done, Shall sign its receipt and its duplicate. The recipient Shall confirm their understanding by explaining the safe working area, the work to be carried out, and precautions required. The recipient Shall also ensure that the Permit-to-Work is effectively explained to the other members of the Working Party in accordance with an Approved procedure.
- (b) The recipient of a **Permit-to-Work Shall** be a **Competent Person** who **Shall** retain the **Permit-to-Work** in their possession at all times whilst work is being carried out.
- (c) Where more than one **Working Party** is involved, a **Permit-to-Work Shall** be issued to the **Competent Person** in direct charge of each **Working Party** and these **Shall**, where necessary, be cross-referenced one with another.

# 4.6.3 PROCEDURE FOR CLEARANCE AND CANCELLATION

- (a) A **Permit-to-Work Shall** be cleared and cancelled:
  - (i) when work on the **Apparatus** or **Conductor** for which it was issued has been completed;
  - (ii) when it is necessary to issue a **Sanction-for-Test** in which case all **Permits-to-Work** that are associated with the **Apparatus** and **Conductors** to be tested **Shall** be cleared and cancelled or cleared and suspended in accordance with <u>Rule</u> 4.6.4;
  - (iii) when it is necessary to change the **Person** in charge of the work detailed on the **Permit-to-Work**; unless the document is transferred in accordance with <u>Rule 4.6.5</u>; or
  - (iv) at the discretion of a **Senior Authorised Person** when it is necessary to interrupt or suspend the work detailed on the **Permit-to-Work**.
- (b) The recipient **Shall** sign the clearance and return the **Permit-to-Work** to a **Senior Authorised Person** who **Shall** cancel it and inform the **Control Engineer**. In all cases the recipient **Shall** indicate in the clearance section whether **Additional Earths** have been "removed" or "accounted for", whether the work is "complete" or "incomplete" and that all gear and tools "have" or "have not" been removed.
- (c) Where more than one Permit-to-Work has been issued for work on High Voltage Apparatus or Conductors associated with the same Circuit Main Earths, the Control Engineer Shall ensure that all such Permits-to-Work have been cancelled before the Circuit Main Earths are removed.

## 4.6.4 PROCEDURE FOR TEMPORARY WITHDRAWAL OR SUSPENSION

Where there is a requirement for a **Permit-to-Work** to be temporarily withdrawn or suspended this **Shall** be in accordance with an **Approved** procedure.

## 4.6.5 PROCEDURE FOR TRANSFER

Where there is a requirement for a **Permit-to-Work** to be transferred between appropriately **Competent Persons** this **Shall** be done in accordance with an **Approved** procedure.

## 4.6.6 MINOR TESTING UNDER A PERMIT-TO-WORK

Where there is a requirement for minor testing under a **Permit-to-Work**, this **Shall** be in accordance with an **Approved** procedure.

#### 4.7 SANCTIONS-FOR-TEST

## 4.7.1 AUTHORITY FOR ISSUE

- (a) A Sanction-for-Test **Shall** be issued by the **Senior Authorised Person** initiating the testing under these MDSR before any testing is carried out on any **Apparatus** or **Conductor**.
- (b) A **Sanction-for-Test Shall** only be issued with the authority of the **Control Engineer**, who **Shall** maintain an **Approved** record of the issue and cancellation of each **Sanction-for-Test**.

#### 4.7.2 PROCEDURE FOR ISSUE AND RECEIPT

- (a) A Sanction-for-Test Shall be explained and issued to the Authorised Person in direct charge of the testing, who after reading its contents and confirming that they understand it, and are conversant with the nature and extent of the testing to be done, Shall sign its receipt and its duplicate. The recipient Shall confirm their understanding by explaining the Apparatus to be tested, the testing to be carried out, and precautions required. The recipient Shall also ensure that the Sanction-for-Test is effectively explained to the other members of the testing party in accordance with an Approved procedure.
- (b) The recipient of a **Sanction-for-Test Shall** be an **Authorised Person** who **Shall** retain the **Sanction-for-Test** in their possession at all times whilst testing is being carried out.

# 4.7.3 PROCEDURE FOR CLEARANCES AND CANCELLATIONS

When testing on **Apparatus** for which a **Sanction-for-Test** has been issued is suspended or completed the recipient **Shall** sign the clearance and return the **Sanction-for-Test** to a **Senior Authorised Person** who **Shall** cancel it and inform the **Control Engineer**.

## 4.7.4 PROCEDURE FOR TEMPORARY WITHDRAWAL OR SUSPENSION

Where there is a requirement for a **Sanction-for-Test** to be temporarily withdrawn or suspended this **Shall** be in accordance with an **Approved** procedure.

# 4.7.5 MINOR WORK UNDER A SANCTION-FOR-TEST

Where there is a requirement for minor work under a **Sanction-for-Test**, this **Shall** be in accordance with an **Approved** procedure.

# 4.8 LIMITATIONS-OF-ACCESS

# 4.8.1 AUTHORITY FOR ISSUE

- (a) A Limitation-of-Access Shall be issued by a Senior Authorised Person or an Authorised Person specially authorised to do so when it is considered necessary to have written instructions to avoid Danger and when a Permit-to-Work or a Sanction-for-Test is not applicable.
- (b) In particular, a **Limitation-of-Access** may be issued for the following types of activity when there is **Danger**:
  - (i) work in proximity to, but outside the **Working and Access Clearance** from, exposed **Live High Voltage Conductors**;
  - (ii) work on **Plant** operated by or containing compressed air or other gases; or
  - (iii) such other access or work as specified by an Approved procedure.

## 4.8.2 PROCEDURE FOR ISSUE AND RECEIPT

- (a) A Limitation-of-Access Shall be explained and issued to the Person in direct charge of the work who after reading its contents and confirming that they understand it, and are conversant with the nature and extent of the work to be done, Shall sign its receipt and its duplicate. The recipient Shall confirm their understanding by explaining the work to be carried out, and precautions required. The recipient Shall also ensure that the Limitation-of-Access is effectively explained to the other members of the Working Party in accordance with an Approved procedure.
- (b) The recipient of a **Limitation-of-Access Shall** be a **Competent Person** who **Shall** retain the **Limitation-of-Access** in their possession at all times whilst work is being carried out.
- (c) Where more than one **Working Party** is involved, a **Limitation-of-Access Shall** be issued to the **Competent Person** in direct charge of each **Working Party**.

# 4.8.3 PROCEDURE FOR CLEARANCE AND CANCELLATION

A **Limitation-of-Access Shall** be cleared by the recipient signing the clearance and then returning the **Limitation-of-Access** for cancellation to a **Senior Authorised Person** or **Authorised Person** specially authorised to do so.

## **SECTION 5**

# PROCEDURES FOR WORK ON PARTICULAR ITEMS OF PLANT, APPARATUS OR CONDUCTORS

# **5.1 GENERAL SAFETY PRECAUTIONS**

**5.1.1** The safety precautions detailed in Section 4 for work on or near **High Voltage Systems Shall** apply.

# 5.1.2 ZONE OF WORK

When, in order to work on particular items of **Plant, Apparatus** or **Conductors**, a section of the **System** larger than the zone of work is **Isolated** and **Earthed** (as, for example, in the case of work on ring main units) the Safety Rules specified in Section 5 relating to isolation and earthing and the requirements for **Personal Supervision** by the **Senior Authorised Person**, for such work may be waived in **Approved** circumstances provided that:

- (a) before the waiver the normal requirements of Rule 4.1.1 are applied in full;
- (b) all High Voltage Apparatus and Conductors within the zone of work are connected to the Circuit Main Earths at the time when the specified Apparatus or Conductors are released for work or testing by the issue of a Safety Document; and
- (c) an **Approved** procedure applies.

In these circumstances, the recipient of the **Safety Document** may, in the course of work or testing, disconnect from the **Circuit Main Earths** as required, any **Apparatus** or **Conductors** within the zone of work.

The **Senior Authorised Person Shall**, at the time of issue of the **Safety Document**, demonstrate to the recipient by **Approved** means that the **Apparatus** or **Conductors** are **Dead**.

The Apparatus and Conductors Shall be reconnected to the Circuit Main Earths before the Safety Document is cleared, unless the Circuit Main Earths, the Apparatus or the Conductors have been permanently removed from the System.

Precautions **Shall** be taken to avoid **Danger** from potential differences arising from remote **Earth** points, by bonding and earthing **Conductors** in an **Approved** manner at a point as near as possible to the point of work.

## 5.2 REMOTELY AND AUTOMATICALLY CONTROLLED EQUIPMENT

Before work is carried out on remotely or automatically controlled equipment such as circuit\_breakers, isolators, tap changing gear or air compressors, all remote control and automatic features **Shall** first be rendered inoperative and, where the facility exists, **Safety Locked** off and **Caution Notices** posted. Whilst such work is in progress, no work **Shall** be carried out on the controlling equipment and associated wiring or relays, except by an **Authorised Person** or **Competent Person** acting under their **Personal Supervision**. In this case the **Distribution Control Engineer Shall** be informed but no work of this kind **Shall** be carried out if it could restore the remote control or automatic features.

# **5.3 WITHDRAWABLE APPARATUS**

- **5.3.1** When withdrawable **High Voltage Apparatus** has been disconnected from all supplies and removed from its normal housing, its **Conductors Shall** be discharged to **Earth**, but need not remain connected to **Earth**. Where a risk assessment shows there is no **Danger** from stored electrical energy, it is not necessary to discharge the withdrawable **Apparatus**. Care **Shall** also be taken to risk assess and safely control any other types of stored energy potentially present in the withdrawable **Apparatus**.
- **5.3.2** All spout shutters not required to be opened for immediate work or operation **Shall** where practicable be locked shut or otherwise made inaccessible.
- **5.3.3** Work, at the location, on withdrawable **High Voltage Apparatus** that has been disconnected in accordance with Rule **5.3.1 Shall** be carried out under a **Limitation-of-Access**.

# 5.4 BUSBAR SPOUTS, BUSBARS AND BUSBAR CONNECTIONS OF MULTI-PANEL SWITCHBOARDS

# **5.4.1 ISOLATION**

When work is to be carried out on busbar spouts, busbars and busbar connections, all of the following isolation procedures **Shall** be carried out:

- (a) the section of the <u>busbar</u> on which work is to be carried out **Shall** be **Isolated** from all points of supply from which it can be made **Live**;
- (b) the isolating arrangements Shall be locked so that they cannot be operated and, where practicable, the shutters of Live spouts locked shut. Where duplicate circuit\_breakers or switches in one tank or on-load selectors are installed, and it is not possible to isolate them from all points of supply, then all circuit\_breakers or switches that can be closed on to the busbars on which work is to be carried out Shall have their mechanisms locked in the open position and the closing mechanism Shall be made inoperative;
- (c) Caution Notices Shall be attached at all points where the busbars can be made Live; and
- (d) **Danger Notices Shall** be attached on or adjacent to **Apparatus** containing **Live Conductors** at the limits of the zone of work.

#### **5.4.2 EARTHING**

- (a) Where practicable the section of busbar on which work is to be carried out **Shall** be checked by means of an **Approved** voltage testing device to verify that it is not **Live**. The checking with the voltage testing device **Shall** be <u>carried out</u> on the panel at which the **Circuit Main Earth** is to be applied.
- (b) **Circuit Main Earths** of <u>an</u> **Approved** type **Shall** be applied at a panel, other than that at which work is to be undertaken, on the **Isolated** section of busbars. The insertion of the hand or any tool into contact spouts for this purpose is forbidden.
- 5.4.3 A Permit-to-Work or Sanction-for-Test Shall be issued in accordance with Rules 4.6 or 4.7.

#### 5.4.4 WORK

Before obtaining the receipt signature on the **Permit-to-Work** the **Senior Authorised Person** who is issuing the **Permit-to-Work Shall**, at the point of work, satisfy themselves that the recipient is aware of the location of all adjacent **Live High Voltage Apparatus** and of the safety precautions to be taken by the recipient. Immediately after the **Senior Authorised Person** has obtained the receipt signature on the **Permit-to-Work** and before any work is carried out, then:

- (i) where work is to be carried out on busbar spouts it Shall be carried out under the Personal Supervision of the Senior Authorised Person who Shall identify the busbar spouts to be worked on and where necessary provide access by removing any locks applied to such spout shutters. They Shall then prove that each spout is Dead by means of an Approved voltage testing device or other Approved means before any work is undertaken on the spout;
- (ii) where work is to be carried out on busbars or busbar connections the **Senior Authorised Person Shall** identify in an **Approved** manner where access is to be made. Access **Shall** then be made, by the removal of the appropriate cover plates, under the **Personal Supervision** of the **Senior Authorised Person** who, until they are satisfied that no further access is required to complete the work and that they have taken such action to prove, where practicable, that each busbar or busbar connection in the working area is **Dead** by means of testing with an **Approved** voltage testing device or other **Approved** means. No further access **Shall** be made to other parts of the switchboard during the course of the work.

# 5.5 FEEDER SPOUTS AND CONNECTIONS, VOLTAGE TRANSFORMER SPOUTS AND CONNECTIONS AND SINGLE PANEL BUSBAR SPOUTS AND CONNECTIONS

# 5.5.1 ISOLATION

When work is to be carried out on feeder and voltage transformer spouts or connections, or on the busbar spouts or connections of a single panel, the following procedures **Shall** be carried out:

- (a) the spouts or connections on which work is to be carried out **Shall** be **Isolated** from all points of supply from which they can be made **Live**;
- (b) the isolating arrangements **Shall** be locked so that they cannot be operated and the shutters of **Live** spouts **Shall** be locked shut;
- (c) Caution Notices Shall be attached at all points where the circuit can be made Live; and
- (d) **Danger Notices Shall** be attached, where applicable, on or adjacent to the **Apparatus** containing **Live Conductors** at the limits of the zone of work.

#### 5.5.2 EARTHING

- (a) Where practicable the spout contacts or connections **Shall** be checked by means of an **Approved** voltage testing device to verify that they are not **Live**.
- (b) The circuit **Shall** be **Earthed** with **Approved** earthing equipment at the point of work and, where reasonably practicable, at all points of isolation from the supply. Any special appliances used for the purposes of earthing metal-enclosed switchgear **Shall** also be **Approved** but the insertion of the hand or any tool into contact spouts for this purpose is forbidden.
- (c) Where the spouts are connected to an overhead line circuit, a **Circuit Main Earth** or **Additional Earth Shall** be applied at a point nearest to the point of work where access to the **Conductors** can safely be obtained.
- **5.5.3** A **Permit-to-Work** or **Sanction-for-Test Shall** be issued in accordance with Rules 4.6 or 4.7. Where the work to be done requires removal of the **Circuit Main Earths** at the point of work the **Permit-to-Work Shall** state how this is permitted under Rule 5.5.4(i).

#### 5.5.4 WORK

Before obtaining the receipt signature on the **Permit-to-Work**, the **Senior Authorised Person** who is issuing the **Permit-to-Work Shall**, at the point of work, satisfy themselves that the recipient is aware of the location of adjacent **Live High Voltage Apparatus** and of the safety precautions to be taken by the recipient. Immediately after the **Senior Authorised Person** has obtained the receipt signature on the **Permit-to-Work**, and before any work is carried out, then:

- (i) where the work is to be carried out on the feeder, voltage transformer or busbar spouts on a single panel unit, it Shall be carried out under the Personal Supervision of a Senior Authorised Person who, notwithstanding the requirements of Rule 4.3.4.(a) may, where necessary, remove the Circuit Main Earths at the point of work and provide access by removing any locks applied to such spout shutters. They Shall then prove that each spout is Dead by means of an Approved voltage testing device or other Approved means before any work is undertaken on the spout. On completion of the work, the Circuit Main Earths Shall be re-applied, if necessary, before the Permit-to-Work is cancelled. If the only earthing devices that can be applied to the circuit are those applied to the spouts and are Circuit Main Earths then, while the work is in progress no other work Shall be carried out to the circuit connected to those spouts.
- (ii) where work is to be carried out on feeder or voltage transformer connections <u>or</u> single panel busbars or connections the **Senior Authorised Person Shall** identify in an **Approved** manner where access is to be made. Access **Shall** then be made by the removal of the appropriate cover plates under the **Personal Supervision** of the **Senior Authorised Person**, who **Shall** <u>continue to provide **Personal Supervision**</u> until they are satisfied that no further access is required to complete the work and that they have taken such action to prove, where practicable, that each connection or busbar in the working area is **Dead** by means of testing with an **Approved** voltage testing device or other **Approved** means. No further access **Shall** be made to other parts of the switchboard during the course of the work.

# 5.6 HIGH VOLTAGE APPARATUS AND PLANT OPERATED BY OR CONTAINING COMPRESSED AIR OR OTHER GASES OR OPERATED BY HYDRAULIC POWER

# **5.6.1 COMPRESSED AIR**

All of the following precautions **Shall** be taken before any work other than operating adjustments is carried out:

- (a) if the work area includes the compressor plant, then the supply to the prime mover of the compressor Shall be switched off and any such switch and/or control handle operating the switch Safety Locked in the off or neutral position as appropriate, and a Caution Notice Shall be attached at each such position;
- (b) all valves positioned between the part of the <u>System</u> to remain in service and the work area Shall be closed and locked in the closed position by <u>Safety Locks</u>, and a <u>Caution Notice</u> Shall be attached at each position. In addition, the supply to any such valve that is power operated <u>Shall</u> be rendered inoperative and where the facility exists the power supply <u>Safety Locked</u> in the off position;
- (c) the compressed air in any work area Shall be released before work commences, and Approved methods Shall be used to ensure that the equipment or pipes concerned Shall remain open to atmosphere for the duration of the work; and
- (d) all keys for Safety Locks fitted under the provisions of this Rule Shall be placed in a Key Safe, in the possession of a Senior Authorised Person or in accordance with an Approved procedure.

# **5.6.2 OPERATING ADJUSTMENTS**

Notwithstanding the requirement of Rule 5.6.1, operating adjustments on equipment operated by or containing compressed air, which require the normal air supply, **Shall** be carried out under the **Personal Supervision** of an **Authorised Person**.

# 5.6.3 EQUIPMENT CONTAINING SF<sub>6</sub> OR OTHER DIELECTRIC GAS

Access to or work on equipment containing  $SF_6$  or other dielectric gas **Shall** be carried out in accordance with an **Approved** procedure.

**5.6.4** Where the additional safety precautions required for work on associated **Apparatus** are not detailed on a **Permit-to-Work**, then in addition a **Limitation-of-Access Shall**, where necessary, be used in accordance with Rule 4.8.

# **5.7 TRANSFORMERS**

# 5.7.1 ISOLATION

- (a) When work within the terms of Rule 4.1 is to be carried out on the connections to or the windings of a transformer, the switchgear or fuse gear controlling all windings Shall be opened or the windings or connections Isolated by other Approved means from Live Conductors.
- (b) Additionally, to prevent the possibility of the transformer being made **Live** by back-feed all **Low Voltage** fuses or links on associated voltage and auxiliary transformers **Shall** be withdrawn or the voltage and auxiliary transformers **Isolated**. The fuse and link carriers **Shall** be locked where reasonably practicable.
- (c) The transformer Shall be Isolated from all common neutral earthing equipment from which it might become Live. Except for the isolation of transformers supplying traction loads, which Shall be in accordance with an Approved procedure, this does not require the disconnection of solidly Earthed neutrals or neutral equipment connected solely to the transformer on which work is to be done.
- (d) Where work is to be carried out on a **High Voltage** to **Low Voltage** transformer and the **Low Voltage** windings of the transformer are controlled by a switch or isolator, the switch or isolator **Shall**, be secured open in an **Approved** manner.
- (e) In other cases, arrangements **Shall** be made to ensure that the **Low Voltage** windings are **Isolated** from all sources of **Low Voltage** supply.
- (f) Before any withdrawable voltage transformer is Isolated or re-connected the associated High Voltage connections Shall, where reasonably practicable, be made Dead. If it is suspected that a voltage transformer is faulty the associated busbars or feeder connections Shall be made Dead before it is Isolated.
- (g) Caution Notices Shall be attached at all points of isolation including at Low Voltage.
- (h) All keys for Safety Locks fitted under the provisions of this Rule Shall be placed in a Key Safe, in the possession of a Senior Authorised Person or in accordance with an Approved procedure.

## 5.7.2 EARTHING

The transformer **Shall** be **Earthed** in accordance with Rules 4.1.1 (c).

- **5.7.3** Before a **Permit-to-Work** or **Sanction-for-Test** is issued the **Senior Authorised Person Shall,** so far as reasonably practicable, at the point of work, identify the transformer to be worked on, in accordance with Rules 4.1.1 (e).
- **5.7.4** A **Permit-to-Work** or **Sanction-for-Test Shall** be issued in accordance with Rules 4.6 or 4.7.

# 5.8 HIGH VOLTAGE STATIC CAPACITORS

## 5.8.1 ISOLATION

Static capacitors **Shall**, in accordance with Rule 4.1.1, be **Isolated** from all **Live Conductors**, locked off where practicable and **Caution Notices** fixed.

## **5.8.2 EARTHING**

After the Circuit Main Earths have been applied to the instructions of the Control Engineer, the following earthing operations Shall be carried out under the Personal Supervision of a Senior Authorised Person in the following sequence:

- (i) apply **Approved** capacitor earthing devices to the capacitor frames;
- (ii) apply **Approved** capacitor earthing devices to the common connections of each group of capacitors. (See Rule 5.8.4(b).)

**5.8.3** A **Permit-to-Work** or **Sanction-for-Test Shall** then be issued in accordance with Rules 4.6 or 4.7.

# 5.8.4 WORK

- (a) **Approved Additional Earths Shall** then be applied to the capacitor units at the point of work. These **Additional Earths Shall** be applied or removed only under the **Personal Supervision** of a **Senior Authorised Person**.
- (b) Capacitor units **Shall** be short-circuited and remain short-circuited when removed from the circuit or in cases where earthing in accordance with Rule 5.8.2(ii) is impracticable.

## **5.9 HIGH VOLTAGE CABLES**

- **5.9.1** All cables **Shall** be treated as **Live** (especially cables which are either damaged, or have exposed **Conductors**), until proved **Dead** by an **Approved** procedure. No **Person Shall** touch the insulation which covers any **Conductor** subject to **High Voltage** unless the **Conductor** has been made safe in accordance with Rule 4.1.1.
- **5.9.2** Before issuing a **Permit-to-Work** for work on a **High Voltage** cable, the **Senior Authorised Person**, in addition to the procedure of Rule 4.1.1 **Shall**, at the point of work, in accordance with an **Approved** procedure identify the cable to be worked on, then by use of an **Approved** spiking procedure or other **Approved** means, prove it **Dead**. The **Distribution Control Engineer Shall** be informed before and immediately after any cable is spiked.
- **5.9.3** Where work is to be carried out on the insulated sheath system of a **High Voltage** cable route, additional precautions to prevent **Danger** from any sheath voltages **Shall** be taken in accordance with **Approved** procedures.

**5.9.4** Where work is to be carried out on any cable or ancillary equipment associated with a **High Voltage** cable route which <u>might</u> be subjected to induced voltages from other **Live** circuits in their proximity, then such work **Shall** only be carried out in accordance with **Approved** procedures. (See also Rule 8.3.2)

5.9.5 A Permit-to-Work or Sanction-for-Test Shall be issued in accordance with Rules 4.6 or 4.7.

# 5.10 HIGH VOLTAGE OVERHEAD LINES - GENERAL

Before issuing a **Permit-to-Work** for work on a **High Voltage** overhead line, in accordance with Rule 4.1.1, the **Conductors Shall** be bonded together and connected to **Earth**. Where **Earthed** metalwork is present, it **Shall** be bonded to the **Earthed Conductors**.

No Person Shall access any pole, tower or structure subject to a Safety Document unless:

- (i) they have confirmed that the poles, towers or supports are those detailed on the **Safety Document**;
- (ii) they have also identified the pole, tower or support by any additional means where provided e.g. circuit designation colours;
- (iii) the circuit as defined within the **Safety Document** at the intended point of work can be seen from ground to be connected to **Earth** with **Approved** earthing equipment. If not, then before work commences an **Additional Earth Shall** be applied in accordance with 5.10.3; and
- (iv) they are instructed to do so by the recipient of the Safety Document. All instructions given by the recipient Shall be in the presence of the Person who is accompanying the climber who Shall remain in visual contact for the duration of the work.

# **LINES IN PROXIMITY**

If there are other overhead lines in proximity to the one to be worked on, the issuer and recipient of the **Safety Document Shall** ensure that the climber and the **Person** accompanying the climber are warned of the additional **Danger**.

# 5.10.1 SAFE ACCESS

Access arrangements **Shall** be in accordance with Rule 3.3.

- (a) Where ladders are used they **Shall** be of an **Approved** type.
- (b) Caution Notices, Danger Notices, barriers and screens Shall be fixed or moved only under the Personal Supervision of an Authorised Person.
- (c) No Person Shall, at a point more than 3.7 metres from ground level, touch any unearthed pole or structure supporting Live High Voltage Apparatus unless adequate precautions have been taken to prevent Danger from leakage currents in accordance with an Approved procedure.

# 5.10.2 USE OF CIRCUIT COLOURS, NUMBERS OR SYMBOLS

When circuit colours, numbers or symbols are used as part of the identity of a circuit the following rules **Shall** apply:

- (a) The **Senior Authorised Person Shall** inform and agree the circuit colours, numbers or symbols with the **Control Engineer**;
- (b) The Senior Authorised Person Shall write the circuit colours, numbers or symbols in the Safety Document. The recipient of the Safety Document Shall check that they are the correct colours, numbers or symbols and initial the statement of circuit colours, numbers or symbols in the presence of the Senior Authorised Person issuing the Safety Document. The Senior Authorised Person Shall provide the recipient of the Safety Document with sufficient numbers of wristlets; and
- (c) Each Person who will work on Apparatus for which a Safety Document bearing circuit colours or symbols has been issued Shall be provided with a wristlet or Identification tag marked with the circuit colours or symbols and Shall wear it in such a manner that it will be readily visible to the user during the whole period they are engaged on the work. On conclusion of the work the wristlets or Identification tags Shall be returned by the recipient of the Safety Document to the Senior Authorised Person.

## 5.10.3 ADDITIONAL EARTHS

- (a) When required, and before work commences on a **High Voltage** overhead line, **Additional Earths Shall** be applied at or as near as practicable to the points of work in accordance with an **Approved** procedure. All **Conductors Shall** be bonded together and connected to **Earth**. Where **Earthed** metalwork is present it **Shall** be bonded to the **Earthed Conductors**.
- (b) The number and position of **Additional Earths** applied after a **Permit-to-Work** is issued **Shall** normally be the responsibility of the recipient of the **Permit-to-Work**. Where special precautions have to be taken the point of application of **Additional Earths Shall** be specified by the **Senior Authorised Person** in accordance with an **Approved** procedure.
- (c) Where line **Conductors** are to be disconnected, **Approved** earthing devices **Shall** be applied on each side of the intended break before the **Conductors** are disconnected. Where **Conductors** are to be reconnected across an existing break, **Approved** earthing devices **Shall** be applied on each side of the break before the **Conductors** are reconnected.
- (d) Additional Earths may only be applied by the recipient of a Permit-to-Work or Sanction-for-Test or by a Competent Person under their Personal Supervision.
- (e) The **Additional Earths Shall** remain in position during the progress of the work and may only be removed by a **Competent Person** after all other members of the **Working Party** have descended the pole or tower on completion of the work.
- (f) When painting towers the **Additional Earths** and pennants may be removed by a **Competent Person** in sequence as work proceeds down the tower.

(g) Additional Earths used by a Working Party Shall be issued by and Shall be returned to the recipient of the Permit-to-Work who Shall ascertain that all the Additional Earths issued have been returned, or accounted for, before the Permit-to-Work is cleared. When the recipient of a Permit-to-Work clears and returns the Permit-to-Work to a Senior Authorised Person, the recipient clearing the Permit-to-Work Shall ensure that the Senior Authorised Person is aware of the position of any Additional Earths that have not been removed.

# 5.10.4 SUSPENSION OF WORK

If a **Working Party** leaves a line at any time then, before work is restarted, the **Competent Person** in receipt of the **Permit-to-Work Shall** re-identify the line in accordance with Rule 5.11.1, **Shall** verify that all **Earths** adjacent to the point of work are still in position and **Shall** re-instruct the **Working Party** on the work covered by the **Permit-to-Work**.

## 5.10.5 WORK ON OVERHEAD LINES CARRYING LIVE HIGH VOLTAGE CONDUCTORS

# 5.10.5.1 HIGH VOLTAGE LIVE LINE WORK ON OVERHEAD LINES

**High Voltage Live Line Work**, connections to or disconnections from a **High Voltage** overhead line or **Live** line testing may be carried out with the **Conductors Live**, but only in accordance with Section 6 of these MDSR.

# 5.10.5.2 ACCESS TO POLES OR TOWERS BY A COMPETENT PERSON

General access below any **Conductor** may be permitted to a **Competent Person** on any pole or tower supporting **Live High Voltage Conductors** provided that the requirements of Rules 4.4 and 5.10.1 are observed. Where appropriate, a marker or markers **Shall** be placed on the pole or tower as an indication of the safe **Working and Access Clearance** (see also Appendix D – Diagrams 2 and 3).

## 5.10.6 WORK ON UPPER PORTIONS OF TOWERS CARRYING LIVE CONDUCTORS

- (a) When work is to be carried out on towers with all Conductors Live, above the position specified in Rule 5.10.5.2, the zone of work and / or route for climbing Shall be established by a Senior Authorised Person and a Limitation-of-Access Shall be issued and the Control Engineer notified.
- (b) Where reasonably practicable work **Shall** be carried out from within the body of the tower, where the design of the tower permits. Work and climbing on the outside faces of a tower **Shall** be in accordance with an **Approved** procedure. No part of a **Person's** body or tool that is being carried or used **Shall** at any time encroach the **Safety Distance** surrounding a **Live Conductor**.
- (c) **Danger Notices**, barriers and screens **Shall** be fixed or moved only <u>in accordance with an</u> **Approved** Procedure.

# 5.10.7 RUNNING OUT OR LOWERING OF OVERHEAD CONDUCTORS

When any overhead line **Conductor** is to be raised or lowered or otherwise held on temporary supports/connections, **Approved** procedures **Shall** be followed to ensure that no **Danger** is caused at locations such as road/railway crossings, etc. where other persons <u>might</u> be present.

Where the overhead line **Conductors** pass over or under, or are in close proximity to a **High Voltage** overhead line, a **Senior Authorised Person Shall** determine whether the overhead line is to be made **Dead** or whether other **Approved** procedures are to be applied to adequately avoid **Danger.** When the **High Voltage** overhead line is to be made **Dead** the requirements of Rule 4.1.1 **Shall** apply and a **Permit-to-Work Shall** be issued.

When other **Approved** procedures are to be applied the work **Shall** either be supervised by a **Senior Authorised Person** or a **Limitation-of-Access Shall** be issued. In all instances the **Control Engineer** responsible for the existing overhead line **Shall** be informed of the work and where appropriate, autoreclosing facilities on the circuit concerned **Shall** be temporarily suspended.

# 5.10.8 WORK ON AUXILIARY CABLES SUSPENDED ON A CATENARY BELOW HIGH VOLTAGE OVERHEAD LINES

Where work is to be carried out on auxiliary cables suspended on a catenary below a **Live High Voltage** overhead line, the same clearances as specified in Rule 4.4.4 **Shall** be observed and the work **Shall** not be carried out at a distance of more than 3m from a supporting pole or tower, unless the **High Voltage** overhead line is made safe in accordance with Rule 4.1.1.

# **5.10.9 ADVERSE WEATHER CONDITIONS**

- (a) On the near approach of a lightning storm all work on overhead lines **Shall** cease immediately where necessary to prevent **Danger** and the **Control Engineer Shall** be informed.
- (b) No person **Shall** patrol an overhead line alone across country during the hours of darkness, or when visibility is dangerously impaired by fog or snow, or when snow drifts, or similar hazards exist.
- (c) If overhead lines are to be patrolled during the hours of darkness, suitable lighting equipment **Shall** be used.

# 5.11 SINGLE OR MULTIPLE CIRCUIT HIGH VOLTAGE OVERHEAD LINES WITHOUT KEYED FLAG BRACKETS AND WITH ALL CONDUCTORS DEAD

# 5.11.1 PREPARATION FOR A PERMIT-TO-WORK

The **Senior Authorised Person**, in addition to the procedures of Rules 4.1.1 and 5.10 **Shall** ensure that the line to be worked upon is identified in an **Approved** manner at the point of work and, where practicable, they **Shall** ensure that the line is checked by means of an **Approved** voltage testing device or other **Approved** means to verify that the line is not **Live**. If from the point of work the **Conductor** can be seen to be **Earthed**, the use of a voltage testing device may be dispensed with.

#### 5.11.2 A Permit-to-Work Shall be issued.

# 5.12 DOUBLE CIRCUIT HIGH VOLTAGE OVERHEAD LINES WITHOUT KEYED FLAG BRACKETS AND WITH ONE CIRCUIT LIVE

# **5.12.1 PREPARATION FOR A PERMIT-TO-WORK**

- (a) Where work is to be carried out on double circuit overhead lines with one circuit **Live** the following precautions in addition to the provision of Rule 5.11 **Shall** be taken.
- (b) The **Senior Authorised Person** in charge **Shall** ensure that at the point of work the circuit to be worked upon is identified in an **Approved** manner.
- (c) Where work is to be done on terminal, tee-off or large angle poles or towers of a double circuit line with one circuit Live, Danger might occur due to reduced clearances. The work Shall be done under the Personal Supervision of a Senior Authorised Person at ground level unless special precautions are taken in accordance with an Approved procedure.

## **5.12.2** A **Permit-to-Work Shall** be issued.

## 5.12.3 WORK

- (a) <u>Before commencing work and during the course of the work, the requirements of Rule 5.10.3 Shall be complied with to avoid Danger from steelwork being Live or becoming Live.</u>
- (b) A green flag Shall be affixed near ground level on the Dead circuit side of the pole or tower under the Immediate Supervision of the Senior Authorised Person. Similarly, a Danger Notice Shall be affixed on the Live circuit side. Before any Person is allowed access, a Competent Person or Competent Persons at the point of work Shall climb the pole or tower on the Dead side, check that the overhead line is not Live using an Approved voltage testing device or other Approved means, and Shall connect to Earth all three Conductors on that side. Red pennants or Danger Notices Shall be affixed by a Competent Person to the crossarms drawing attention to the Danger of the Live circuit and, in the case of lattice steel towers, Shall be affixed at the junction of the tower with the crossarms carrying the Live circuit.
- (c) The Conductors Shall remain Earthed and the green flags, Danger Notices and the red pennants Shall remain in position throughout the progress of the work. All Earths, Danger Notices and pennants Shall be removed by a Competent Person or Competent Persons only after all other members of the Working Party have descended the pole or tower on completion of the work.

## 5.13 SINGLE CIRCUIT HIGH VOLTAGE OVERHEAD LINES WITH KEYED FLAG BRACKETS

- **5.13.1** In addition to the requirements of Rules 4.1.1 and 5.10 the following Rules **Shall** also apply.
- **5.13.2** The recipient of the **Permit-to-Work** who is also in charge of the **Working Party Shall** personally identify at the point(s) of work the circuit to be worked upon by reference to the route identification, the circuit colours and pole or tower number(s).
- **5.13.3** The recipient of the **Permit-to-Work Shall** be provided with green flag(s) that fit the keyed flag bracket(s) for the circuit on the pole or tower on which work is to be done, and **Shall** place the green flag in position on the <u>pole or</u> tower before allowing any **Person** to climb the pole or tower. The recipient of the **Permit-to-Work** or the **Competent Person** who is to apply the **Additional Earths Shall** then climb the <u>pole or</u> tower and apply **Additional Earths** in accordance with Rule 5.10.3.

# 5.14 DOUBLE CIRCUIT HIGH VOLTAGE OVERHEAD LINES WITH KEYED FLAG BRACKETS AND WITH ONE CIRCUIT LIVE

- **5.14.1** In addition to the requirements of Rules 5.10 and 5.13, the following Rules **Shall** also apply.
- **5.14.2** The recipient of the **Permit-to-Work** or the **Competent Person** who is to apply the **Additional Earths Shall** then climb the pole or tower on the side indicated by the green flag, applying **Additional Earths** in accordance with Rule 5.10.3 and then affix red pennants to the crossarms supporting the circuit not being worked on. The red pennants **Shall** be positioned at the junction of the crossarms and the pole or tower body. The **Person** doing this **Shall** be under **Personal Supervision** of the document recipient or another **Competent Person** who is a member of the **Working Party** from ground level. Pennants **Shall** be removed by a **Competent Person** only after all other members of the **Working Party** have descended the pole or tower on completion of work.
- **5.14.3** When work is to be done on terminal, tee-off or large angle poles or towers of a double circuit line with one circuit **Live, Danger** <u>might</u> occur due to reduced clearances. The work **Shall** be done under the **Personal Supervision** of a **Senior Authorised Person** at ground level unless special precautions are taken in accordance with an **Approved** procedure.

# 5.15 HIGH VOLTAGE OVERHEAD LINES WITH MORE THAN TWO CIRCUITS WITH ONE OR MORE CIRCUITS LIVE

**5.15.1** When work is to be done on multiple circuit **High Voltage** overhead lines with one or more circuits **Live** Rules 4.1.1, 5.15.2, 5.15.3 and 5.15.4, in addition to either Rules 5.10 and 5.12 or

**5.13** and **5.14 Shall** apply.

# 5.15.2 PREPARATION OF A PERMIT-TO-WORK

The **Senior Authorised Person** in charge of the work **Shall**, at the point of work, identify the circuit to be worked on.

**5.15.3** A **Permit-To-Work Shall** be issued after the zone of work has been checked and the precautions to be observed have been verified with the **Person** in receipt of the **Permit-to-Work**.

## 5.15.4 WORK

Work on one circuit of multiple circuit lines, with one or more other circuits still **Live**, **Shall** not be carried out except under the following conditions:

- (a) separate means of access **Shall** be provided to the circuit to be worked on;
- (b) the **Conductors** of each circuit **Shall** be either adequately screened to prevent **Danger** or the **Working and Access Clearances** from the nearest point of work to the remaining **Live** circuits **Shall** be those specified in Rule 4.4.4; and
- (c) Rule 5.12 **Shall** apply where appropriate. The fixing of green flags or red pennants and **Additional Earth** connections **Shall** be carried out under the **Personal Supervision** of a **Senior Authorised Person** from ground level.

#### **SECTION 6**

# SAFETY PRECAUTIONS FOR HIGH VOLTAGE LIVE LINE WORK ON HIGH VOLTAGE OVERHEAD LINES

# **6.1 AUTHORISATION**

- **6.1.1** No **High Voltage Live Line Work Shall** be carried out except in accordance with **Approved** procedures.
- **6.1.2** All staff engaged on **High Voltage Live Line Work Shall** have received appropriate training and **Shall** possess written authorisation from the **Electricity Company** to undertake **High Voltage Line Work**.
- **6.1.3 High Voltage Live Line Work Shall** only be undertaken under the **Personal Supervision** of an **Authorised Person** who **Shall** have received training in the procedures and is authorised in writing by the **Electricity Company** to act in this capacity. They **Shall** be present throughout the whole of the **High Voltage Live Line Work**.
- 6.1.4 Only Approved tools and equipment Shall be used for High Voltage Live Line Work.

# **6.2 LIVE LINE TOOLS AND EQUIPMENT**

- **6.2.1** Live line tools and equipment **Shall** be kept in a clean and dry condition and before use **Shall** be inspected by the **Authorised Person** referred to in Rule 6.1.3 to ensure that they are clean and dry and in sound condition. If any live line tool or piece of equipment is suspected to be defective it **Shall** not be used.
- **6.2.2** With the exception of **Approved** Hot Glove Procedures; where **Approved** procedures for **High Voltage Live Line Work** are based <u>specifically</u> on the use of insulating rods, a clear mark **Shall** be maintained on every live line tool and piece of equipment, where appropriate, indicating the limit of the safe handling position which **Shall** be not less than the following:

TABLE 2 - LIVE LINE TOOLS SAFE HANDLING LIMITS

Nominal System Voltage	Minimum Effective Length
Not exceeding 11kV	0.9m
Exceeding 11kV but not exceeding 33kV	1.1m
Exceeding 33kV but not exceeding 66kV	1.3m
Exceeding 66kV but not exceeding 132kV	1.7m

<u>NOTE</u>: Safe handling limits above 132kV are to be determined by individual company **Approved** procedures.

# **6.3 GENERAL SAFETY PRECAUTIONS**

- **6.3.1** Subject to the conditions allowed by this Section 6 for **High Voltage Live Line Work**, the safety precautions detailed in Section 4 for work on or near **High Voltage Systems Shall** apply.
- **6.3.2 High Voltage Live Line Work Shall** not take place on any section of **High Voltage** overhead line where the failure of any component, **Conductor** or tool could energise an associated or adjacent overhead line which is **Dead** and **Earthed** and subject to a **Permit-to-Work** or **Sanction-for-Test**.
- **6.3.3** Work **Shall** not commence until the **Authorised Person** in charge of the **High Voltage Live Line Work** has advised the **Control Engineer** of the nature and location of the work to be carried out.

If the circuit on which work is being carried out becomes **Dead** owing to the operation of protective equipment or for any other reason, the **Control Engineer Shall** not sanction the circuit to be re-energised without reference to the **Authorised Person** in charge of the **High Voltage Live Line Work**. Auto-reclose and protection equipment controlling the line **Shall** be managed in accordance with an **Approved** procedure.

- **6.3.4** No **High Voltage Live Line Work Shall** commence in unfavourable weather. If in the course of work unfavourable weather develops, work **Shall** be suspended.
- **6.3.5** If it is necessary to suspend **High Voltage Live Line Work** for any reason, the line and equipment **Shall** be left in a safe condition and the **Control Engineer** informed.
- **6.3.6** Before work commences, all **Conductors** and associated pole top, line and tower fittings, steelwork and insulators **Shall** be thoroughly examined at the point of work for signs of incipient failure, through binoculars if necessary, so as to minimise the possibility of failure of these parts during **High Voltage Live Line Work**. The examination **Shall** extend to include the adjacent spans and pole or tower on both sides of the point of work.
- **6.3.7** Before displacing **Live Conductors** adequate precautions **Shall** be taken to avoid **Danger** and to ensure safety including that of members of the public. Safe **Working and Access Clearances**, in accordance with **Approved** procedures **Shall** also be maintained between the line and other **Apparatus** and objects.
- **6.3.8** With the exception of **Approved** Hot Glove Procedures; no vehicle, or person other than a member of the team doing the work, **Shall** be allowed in the near vicinity of the point of work while work is in progress without the sanction of the **Authorised Person** in charge of the **High Voltage Live Line Work**. Where mobile platforms etc. are used for access, the limits of movement of the platform **Shall** be established by the **Authorised Person** in charge of the **High Voltage Live Line Work** and strictly controlled so as to ensure that no metalwork, or any part of the platform, places any person in a position of **Danger**.

- **6.3.9** Before any pole is climbed it **Shall** be tested in an **Approved** manner. No pole badly impaired by decay or damage or whose stability is in doubt **Shall** be climbed until it has been supported by **Approved** means. The pole **Shall** then either be climbed by only one **Person** at a time, or access to the top of such pole **Shall** be by **Approved** means independent of the pole.
- **6.3.10** Before any pole is climbed and during the course of **High Voltage Live Line Work** the **Authorised Person** in charge **Shall** take all reasonably practicable steps to avoid **Danger** from steelwork being **Live** or becoming **Live**, in accordance with **Approved** procedures.
- **6.3.11** With the exception of **Approved** Hot Glove Procedures; where **Approved** procedures for **High Voltage Live Line Work** are based <u>specifically</u> on the use of insulating rods, no **Person Shall** climb, move or work in such a position as to bring any part of their body, clothing or any working tool (other than insulated **High Voltage Live Line Work** tools or equipment **Approved** for those procedures) within the **Working and Access Clearances** referred to in Rule 4.4.4 from **Live** exposed **High Voltage Apparatus** and, where appropriate, a marker or markers **Shall** be placed on the pole or tower as an indication. (See also Appendix D Diagrams 5 <u>and</u> 6).
- **6.3.12** On completion of the **High Voltage Live Line Work**, the **Control Engineer Shall** be informed when all **Persons** and tools have been withdrawn from the point of work.

## **SECTION 7**

## SAFETY PRECAUTIONS FOR THE TESTING OF HIGH VOLTAGE APPARATUS

# 7.1 GENERAL

Testing of **High Voltage Apparatus** <u>might</u> involve a change of state from a condition of **Dead** to **Live Conductor**, possibly involving the issue and cancellation of a **Permit-to-Work** prior to the issue of a **Sanction-for-Test**. It is the duty of the issuer of the **Sanction-for-Test** to avoid **Danger** during the testing by undertaking a risk assessment and identifying appropriate control measures that **Shall** be implemented by the **Person** carrying out the testing. This should take <u>into</u> account the types of test being carried out, the location of the **Apparatus** being tested and its accessibility to **Electricity Company** staff, contractors, members of the public, etc. To allow reasonable flexibility during testing and, at the same time, to ensure the maintenance of appropriate safety standards, the following Rules of this Section require that an **Authorised Person Shall** assume special responsibility in this respect.

# 7.2 WORK UNDER THE TERMS OF A SANCTION-FOR-TEST

Any Apparatus which has been Isolated and Earthed for testing under the terms of a Sanction-for-Test Shall not be connected to the System until such Apparatus has passed the Approved tests and then, connected only with the sanction of the Control Engineer. The recipient of the Sanction-for-Test Shall be responsible for co-ordinating all testing operations on the Isolated equipment and for ensuring safety during the tests. They may, without further reference to the Control Engineer, remove and replace Circuit Main Earths as necessary and carry out tests including making Live the Apparatus concerned from a testing supply. The recipient of the Sanction-for-Test Shall either make the tests personally or such tests Shall be carried out under their Personal Supervision so as to ensure safety at all times. The re-application of Circuit Main Earths at the end of testing might not be necessary. If an Approved procedure applies, the Circuit Main Earths may be left removed and reported to the Control Engineer as exceptions on the Sanction-for-Test. Otherwise, each Circuit Main Earth removed by the recipient of the Sanction-for-Test Shall be replaced before the signing of the clearance section of the Sanction-for-Test.

#### 7.3 TESTING OF HIGH VOLTAGE APPARATUS

**7.3.1** When any **High Voltage Apparatus** is to be subjected to test voltage before being connected or reconnected to the **High Voltage System**, the **Authorised Person** responsible for applying the test voltage **Shall** ensure that such **Apparatus** and the associated test equipment, leads and connections are adequately guarded to prevent **Danger**. **Danger Notices Shall** be attached in conspicuous positions during the period the **Apparatus** <u>might</u> be subject to voltage. All cables and capacitors **Shall** be discharged before and after the application of test voltage.

**7.3.2** Temporary **Conductors** used for testing purposes **Shall** be of an adequate size and be easily visible.

- **7.3.3** Test connections **Shall** not be applied in a cell or compartment in which there is any exposed metal **Live** at **High Voltage**. This Rule does not preclude the use of **Approved** voltage testing devices or other **Approved** devices for testing and phasing out circuits in an **Approved** manner.
- **7.3.4** The requirements of Rule 4.4 **Shall** be observed in respect of access or work in the proximity of **Live** test leads and connections and in respect of testing in the vicinity of **Live Conductors**.

## **SECTION 8**

## SAFETY PRECAUTIONS AND PROCEDURES APPLICABLE TO LOW VOLTAGE SYSTEMS

# 8.1 GENERAL

- **8.1.1** The term **Low Voltage System** and this section of the MDSR applies to the **Electricity Company's** distributing **System** operating at **Low Voltage**.
- **8.1.2** When work or testing is carried out on or near **Low Voltage Apparatus** and **Conductors**, precautions **Shall** be taken to prevent **Danger** from burn injury due to electrical arc and from electric shock, if the **Conductors** are exposed. These precautions are necessary to prevent **Danger** to **Competent Persons** and, so far as reasonably practicable, **Danger** to Third-Parties, i.e. persons that may not have sufficient technical knowledge and/or experience to enable them to maintain safety from the **System**.

If the **Conductors** are covered with insulation and screening, the adequacy of these materials to prevent **Danger Shall** be assessed by a **Competent Person** with regard to the nature of the work or testing. Where necessary the precautions appropriate to work on or near exposed **Conductors Shall** be applied. **Danger** may arise in the following circumstances:

- (a) a **Person** incorrectly identifies **Apparatus** and **Conductors** which have been made **Dead** with those which remain **Live**;
- (b) **Dead Apparatus** and **Conductors** are accidentally or inadvertently made **Live**, <u>either from the</u>

  <u>System or via generators and/or other **Distributed Energy Resources** on the consumer's side of the interface with the **System**;</u>
- (c) a **Person** accidentally or inadvertently makes contact with adjacent **Live Conductors**; or
- (d) inadequate precautions are taken during **Live** work or testing.
- **8.1.3** The term **'Earthed'** when applied to **Low Voltage Systems** means the bonding of all the phase **Conductors** (including any switch or **Earth** wire) to the neutral **Conductor** by means of an **Approved** device or **Approved** leads.
- **8.1.4** Control and operation of **Low Voltage Systems Shall** be in accordance with an **Approved** procedure. Only **Persons** appointed in accordance with an **Approved** procedure **Shall** have authority to carry out activities such as **Switching** and the **Live** testing of **Low Voltage Systems**.
- **8.1.5** Work on, or testing of **Low Voltage Apparatus** and **Conductors Shall** only be carried out by a **Competent Person**. Where working arrangements so require, **Approved** procedures for the control of work, including the issue of a **Safety Document**, **Shall** apply.
- **8.1.6** Where work or testing involves the initial connection, or the re-arrangement of **Conductors** to a consumer, supply **Shall** not be commenced or recommenced to that consumer until checks to ensure correct polarity, rotation and earthing arrangements are in compliance with an **Approved** procedure.

- **8.1.7** No **Low Voltage** overhead line **Shall** be erected or dismantled under a **Live High Voltage** overhead line without the authority of a **Senior Authorised Person** who **Shall** ensure that when necessary, for example because of insufficient clearance, the **High Voltage** line is made **Dead** and a **Permit-to-Work** issued. The **Permit-to-Work Shall** detail the **Low Voltage** work to be carried out. When a **Low Voltage** overhead line **Conductor** is to be raised or lowered or otherwise held on temporary supports/connections **Approved** procedures **Shall** be followed to ensure that no **Danger** is caused at locations such as road/rail crossing etc. where other persons may be present.
- **8.1.8** When work <u>or</u> testing on the **Low Voltage System** is planned, precautions **Shall** be taken to safeguard the integrity of the **Low Voltage System** and in the process prevent, so far as reasonably practicable, **Danger** to Third-Parties, i.e. persons that may not have sufficient technical knowledge and/or experience to enable them to maintain safety from the **System**.

# 8.2 GENERAL REQUIREMENTS FOR WORK ON DEAD LOW VOLTAGE APPARATUS AND CONDUCTORS

- **8.2.1** When work is to be carried out on **Dead Low Voltage Apparatus** the **Conductors Shall** be **Isolated** from all sources of supply from the **System**. Where the **Isolating Devices** are lockable, **Safety Locks Shall** be applied. If components such as fuses and links are removable they **Shall** be removed. **Caution Notices Shall** be securely fixed at all points of isolation. Keys and removed components **Shall** be kept in a secure place.
- **8.2.2** The **Conductors Shall** be **Earthed** where an earthing device or earthing leads are **Approved** for use on the **Conductors** concerned.
- **8.2.3** Except when work on a **Low Voltage System** is being carried out as part of **Approved High Voltage Live Line Work**, the following requirements **Shall** apply:
  - (a) if the work requires a point of isolation to be established on a **High Voltage System**, a **Safety Document Shall** be issued with the consent of the **Control Engineer of the High Voltage System**;
  - (b) if the work requires a **High Voltage System** to be made **Dead**, **Isolated** and **Earthed**, a **Permitto-Work Shall** be issued; or
  - (c) if the work is being done in conjunction with work on the High Voltage System which has been made Dead, Isolated and Earthed, then unless the Low Voltage work is included on the Permit-to-Work issued for the High Voltage work, a separate Safety Document for the Low Voltage work Shall be issued, with the consent of the Control Engineer of the High Voltage System.
- **8.2.4** Suitable precautions **Shall** be taken by **Approved** screening or other **Approved** means to avoid **Danger** from inadvertent contact with adjacent **Live Conductors** including, where necessary, the fixing of **Danger Notices** to **Apparatus** containing **Live Conductors**, adjacent to other **Live Conductors** and at the limits of the zone of work.

- **8.2.5** Where **Conductors** may become **Live** due to the operation of a consumer's generator, <u>or embedded **Distributed Energy Resources**</u>; one or more of the following precautions **Shall** be taken to prevent **Danger**:
  - (a) the **Conductors Shall** be **Isolated** from the consumer's **System**;
  - (b) the **Conductors Shall** be **Earthed** or an **Earth** provided between the point of work and the consumer's **System**;
  - (c) the work **Shall** be carried out in accordance with <u>Rule 8.5 and Rules 8.6 or 8.7 as appropriate.</u>
- **8.2.6** Before work is commenced, the **Apparatus** and **Conductors Shall** be identified and proved **Dead** at the point of work by means of an **Approved** voltage testing device. Whilst work is in progress, any **Live** working methods that can reasonably be applied to minimise the risk of **Danger** from the **Conductors** being accidentally or inadvertently made **Live Shall** be used.

## 8.3 ADDITIONAL PRECAUTIONS FOR WORK ON DEAD LOW VOLTAGE CABLES

- **8.3.1** The cable to be worked on **Shall** be identified in accordance with an **Approved** procedure which **Shall** include the following:
  - (a) all damaged cables **Shall** be treated as **Live** until identified and proved **Dead** by an **Approved** procedure;
  - (b) unless the point of work can be physically traced from a point where the Conductors are accessible and have been proved Dead at that point, it will normally be necessary to open the cable as if it is Live and test each Conductor with an Approved voltage testing device; or
  - (c) if the cable has been damaged or is faulty, this test **Shall** be made at a safe distance from the suspected point of damage / fault, unless an **Approved** procedure has specific provisions which allow testing at the point of damage. The cable **Shall** then be physically traced from the point of test to the suspect point of damage / fault. Appropriate precautions **Shall** be taken to avoid **Danger** from electric shock and explosive arcing until the point of damage / fault is located and the cable made **Dead**.
- **8.3.2** When work is to be carried out on an auxiliary cable which may be subject to induced voltage from a **High Voltage** circuit, additional precautions to prevent **Danger** from these voltages **Shall** be taken in accordance with **Approved** procedures.

## 8.4 ADDITIONAL PRECAUTIONS FOR WORK ON DEAD LOW VOLTAGE OVERHEAD LINES

- **8.4.1** Bare open-wire **Low Voltage Conductors Shall** be **Earthed** using **Approved** earthing leads. Where insulated but unscreened **Conductors** are present, the requirements for **Live** working **Shall** be observed until the **Conductors** have been proved **Dead**.
- **8.4.2** Any unearthed steelwork such as an offset bracket or the upper portion of a stay above the insulator **Shall** be treated as **Live** until it or the **Conductors** have been proved **Dead**.

# 8.5 WORK ON LIVE LOW VOLTAGE APPARATUS AND CONDUCTORS

- **8.5.1** No **Low Voltage Live** work **Shall** be carried out except in accordance with an **Approved** procedure. This **Approved** procedure **Shall** adequately prevent **Danger** from electric shock and inadvertent short-circuiting of the **Conductors**.
- **8.5.2** Where **Live** work is to be carried out under an **Approved** procedure, the **Competent Person** in charge of the **Working Party Shall** make an assessment of the site conditions. **Live** work **Shall** only be commenced where site conditions enable the work to be <u>carried out</u> safely. If the site conditions become unfavourable **Live** working **Shall** be suspended. In particular the following requirements **Shall** be assessed:
  - (a) the **Apparatus** to be worked upon **Shall** be visually inspected to see that it is in a satisfactory condition;
  - (b) there **Shall** be adequate working space and safe means of egress;
  - (c) the working space and the Apparatus to be worked on Shall be adequately illuminated; and
  - (d) if the work is outdoors the weather conditions **Shall** not be unduly adverse.
- All **Persons** who carry out **Live** working **Shall** be **Competent Persons** and **Shall** have received appropriate training in the particular **Approved** procedure. They **Shall** be adequately instructed by the **Competent Person** in charge of the **Working Party**.
- **8.5.3** Only tools and equipment **Approved** for that purpose **Shall** be used for work on, or the testing of, **Live Low Voltage Apparatus** and **Conductors**.
- **8.5.4** No person **Shall** carry out work which involves, or is equivalent to, the manipulation of bare **Live Conductors** unless accompanied by another **Person** who **Shall** be available to render or obtain assistance in an emergency.

# 8.6 ADDITIONAL PRECAUTIONS FOR WORK ON LIVE LOW VOLTAGE CABLES

- **8.6.1** The cable to be worked on **Shall** be identified by an **Approved** means. All metalwork adjacent to the point of work **Shall** be adequately shrouded with **Approved** insulating material to prevent inadvertent contact. The metallic sheaths of cables **Shall** be bonded to each other with an **Approved** insulated **Conductor** before jointing and before cutting to ensure continuity of the electrical circuit through the sheath.
- **8.6.2** Unless alternative **Approved** <u>procedures</u> allow, during all work, including the change of cut-outs, only one <u>Conductor</u> Shall be bared at a time and as a minimum **Approved** insulating gloves **Shall** be used.

## 8.7 ADDITIONAL PRECAUTIONS FOR WORK ON LIVE LOW VOLTAGE OVERHEAD LINES

- **8.7.1** Where work is carried out on **Live** overhead lines, any unearthed steelwork such as an offset bracket or the upper portion of a stay above the insulator **Shall** be proved **Dead** using an **Approved** voltage testing device.
- **8.7.2** When work is carried out on insulated but unscreened **Low Voltage Conductors Approved** insulating gloves **Shall** be worn and **Approved** insulated tools used to prevent **Danger** that may arise if the insulation has deteriorated or is damaged.

# 8.8 APPLICATION OF HIGH VOLTAGE RULES TO WORK ON LOW VOLTAGE APPARATUS AND CONDUCTORS

**8.8.1** Where MDSR applicable to work on **High Voltage Systems**, **Apparatus** and **Conductors** are applied to **Low Voltage Systems**, **Apparatus** and **Conductors**, this **Shall** be in accordance with **Approved** procedures.

# 8.9 TESTING AND ADJUSTMENT OF LIVE LOW VOLTAGE APPARATUS

- **8.9.1** Testing and adjustment, including functional testing, may be made with **Low voltage Apparatus Live** provided that **Approved** insulated tools and instruments are used.
- **8.9.2** If the testing or adjustment requires covers to be removed so that terminals or connections that are **Live**, or can be made **Live**, are exposed or temporarily disconnected, then precautions **Shall** be taken to prevent unauthorised access to or interference with the **Apparatus**. Such precautions **Shall** include, where necessary, **Personal Supervision** and/or erection of suitable barriers or screening and the display of **Danger Notices**.
- **8.9.3** If the **Conductors are** to be made **Dead** in order to avoid **Danger**, then the requirements of Safety Rules 8.2, 8.3 and 8.4 **Shall** be applied.

#### **SECTION 9**

#### **RESPONSIBILITIES OF PERSONS**

# 9.1 GENERAL

- **9.1.1** It is the duty of all **Persons** who may be concerned with the control, operation, work or testing, on or in the near vicinity of **Apparatus** and **Plant** to which these MDSR apply, to implement the MDSR and to comply with them and with related Codes and Procedures. Ignorance of the relevant legal requirements, MDSR <u>and</u> Codes or Procedures **Shall** not be accepted as an excuse for neglect of duty.
- **9.1.2** The responsibilities placed upon **Persons** may include all or part of those detailed in this section, depending on the role of the **Persons**.
- **9.1.3** Any written authorisation given to **Persons** to perform their designated role in implementing the MDSR **Shall** indicate the class of operation and / or work permitted and the section of **System** to which the authorisation applies.
- **9.1.4** Persons involved in achieving safety from the inherent **Dangers** of the **System** to allow work or testing to commence on **Apparatus** and **Plant** and its subsequent restoration to service, will be concerned in separate broadly identifiable areas of responsibility, as follows:
  - (i) control including (before work commences) instructing actions to implement precautions and sanctioning the issue of **Safety Documents** and (after completion of work) acknowledging cancellation of **Safety Documents** and instructing actions to restore **Apparatus** and **Plant** to service;
  - (ii) making safe or restoration of Apparatus and Plant including (before work commences) taking action to make Apparatus and Plant safe for work and issuing Safety Documents and (after completion of work) cancelling Safety Documents and taking action to restore Apparatus and Plant to service; and
  - (iii) work which includes receipt of a **Safety Document**, execution of the required work to its completion or termination and clearance of the **Safety Document**.

## 9.2 COMPETENT PERSONS

- **9.2.1** The responsibilities of **Competent Persons** include those specified below. **Competent Persons Shall** ensure that their responsibilities are implemented. **Competent Persons** who may be nominated to be responsible for the **Supervision** of a **Working Party**, **Shall** be appointed in writing.
- **9.2.2 Competent Persons Shall** comply with these MDSR when carrying out work whether instructions are issued orally or in writing.
- **9.2.3 Competent Persons Shall** use safe methods of work, safe means of access and the personal protective equipment and clothing provided for their safety.
- 9.2.4 Competent Persons when responsible for the Supervision of a Working Party Shall:
  - (i) Be responsible for establishing and maintaining the **General Safety** of the **Working Party.**
  - (ii) be fully conversant with the nature and the extent of the work to be done;
  - (iii) read the contents and confirm to the Person issuing any Safety Document that they are fully understood:
  - (iv) during the course of the work, adhere to, and instruct others under their charge to adhere to, any conditions, instructions or limits specified on any **Safety Document**;
  - (v) retain any Safety Document and (where appropriate) keys in safe custody and correctly implement any Electricity Company procedure to achieve this;
  - (vi) provide Immediate or Personal Supervision as required; and
  - (vii) warn all persons as quickly as possible to withdraw from and not work on the Apparatus and Plant concerned until further notice, if during the course of work a hazard arises or is suspected, which could result in Danger. The situation Shall be reported immediately by the Competent Person to a Senior Authorised Person or Control Engineer.
- **9.2.5 Competent Persons Shall** not start or restart work under a **Safety Document** issued to another **Competent Person** without the permission of that other **Competent Person**.
- **9.2.6 Competent Persons** clearing a **Safety Document Shall** do so only after all persons working under the **Safety Document** have been withdrawn from, and warned not to work on, the **Apparatus** and **Plant** concerned. Where appropriate, they **Shall** ensure that all tools, gear and loose material have been removed, guards and access doors replaced and the workplace left tidy. Where appropriate they **Shall** also return, or account for, the correct number of **Additional Earths**, circuit identification flags and wristlets and associated keys and documents.

# 9.3 AUTHORISED PERSONS

- **9.3.1** In addition to responsibilities as **Competent Persons**, **Authorised Persons Shall** have some, or all of the following responsibilities within the limits imposed by their Certificates of Authorisation.
- **9.3.2** When participating in achieving safety from the inherent **Dangers** of the **System, Authorised Persons Shall** correctly implement specified procedures before work commences, including all of the following:
  - (i) the keeping of a proper record of all verbal messages passed by telephone or otherwise, relating to the operation of the **High Voltage System**;
  - (ii) the reading back to the sender of every such message relating to the operation of the **High**Voltage System to ensure that the message has been accurately received; and
  - (iii) carrying out operations instructed by the **Control Engineer** without unnecessary delay, the implementation of the instructions to be reported back to the **Control Engineer** as soon as possible after completion.
- **9.3.3** As the recipient of a **Sanction-for-Test** an **Authorised Person** is responsible for all of the following:
  - (i) meeting the particular requirement of Section 7 of these MDSR;
  - (ii) being present during the testing, being responsible for co-ordinating all testing operations on the **Isolated** equipment and for ensuring safety during the tests. Such tests may include making **Live** the **Apparatus** and **Plant** from a testing supply; and
  - (iii) carrying out the temporary removal and re-application of **Earths** as necessary without further reference to the **Control Engineer**.
- **9.3.4** When given the authority to issue and cancel a **Limitation-of-Access**, to ensure:
  - (i) that the recipient of the **Limitation-of-Access** understands the nature and extent of the work to be undertaken and the safety precautions to be taken; and
  - (ii) where applicable, the authority of the **Control Engineer** has been obtained for the issue of the **Safety Document**.

## 9.4 SENIOR AUTHORISED PERSONS

- **9.4.1** In addition to responsibilities as **Authorised Persons, Senior Authorised Persons Shall** have some or all of the following responsibilities.
- **9.4.2** Correctly implementing **Approved** procedures to ensure that all precautions to achieve safety from the inherent **Dangers** or the **System** are completed, including:
  - (i) confirming through the **Control Engineer** that safety precautions at all locations are complete; and
  - (ii) meeting the requirements of the relevant sections of these MDSR.
- **9.4.3** Prior to the issue of a **Safety Document**, deciding where appropriate:
  - (i) whether Additional Earths are required, and if so, the number and points of application;
  - (ii) whether any action is required to contain or dissipate stored energy;
  - (iii) whether any additional precautions are necessary;
  - (iv) whether **Personal Supervision** is required, and also ensuring that:
  - (v) safety from the inherent **Dangers** of the **System** has been achieved and will be maintained when the requirements of the **Safety Document** are completely implemented;
  - (vi) the contents of the Safety Document to be issued are correct and unambiguous; and
  - (vii) the authority of the **Control Engineer** has been obtained for the issue of a **Permit-to-Work** or **Sanction-for-Test**.

# 9.4.4 When issuing a Safety Document:

- (i) fully explaining the contents of the **Safety Document** to the recipient and ensuring that the recipient understands the nature and extent of the work or testing to be done and the safety precautions to be taken; and
- (ii) issuing the **Safety Document** together with (as appropriate) any keys, circuit identification flags and wristlets and noting all **Additional Earths**, and documenting where additional precautions have to be taken.

# **9.4.5** When cancelling a **Safety Document**:

- (i) ensuring that the requirements of the clearance section have been completed correctly;
- (ii) checking that all items issued with the **Safety Document** have been returned or accounted for:
- (iii) checking the operational state of the Apparatus and Plant; and
- (iv) informing the **Control Engineer** of the cancellation of the document and confirming the operational state of the **Apparatus** and **Plant**.
- **9.4.6** When a **Senior Authorised Person** is in control of a **System** then their responsibilities **Shall** extend to embody those of a **Control Engineer** as set out in Rule 9.5 whilst they have control of that **System**.

## 9.5 CONTROL ENGINEERS

- **9.5.1** The responsibilities of **Control Engineers** within their sphere of operation which arise from the implementation of these MDSR include the following:
  - (i) giving authority for the release of **Apparatus** and **Plant** from service;
  - (ii) giving authority for all **High Voltage Switching** except in cases of emergency or in other **Approved** cases;
  - (iii) communicating directly via **Approved** means with the **Authorised Person** who is to carry out the **Switching**;
  - (iv) consulting with Control Engineers of other Systems to agree and initiate Switching where
    there is interconnection across control boundaries; also agreeing responsibility for control of
    circuits in the Isolated state preparatory to sanctioning the issue of Safety Documents;
  - (v) before giving authority for the issue of a **Safety Document** to ensure that the necessary operations to obtain safety from the inherent **Dangers** of the **System** are carried out;
  - (vi) giving authority for the issue, and acknowledging cancellation of, **Permits-to-Work** and **Sanctions-for-Test**; and
  - (vii) maintaining an Approved record of all High Voltage Switching, application and removal of Circuit Main Earths and the issue and cancellation of Permits-to-Work, Sanctions-for-Test and, where applicable, Limitations-of-Access.

Appendix A
(Sample)
MODEL FORM OF PERMIT-TO-WORK - FRONT
THE ELECTRICITY COMPANY
DISTRIBUTION PERMIT-TO-WORK
1. ISSUE No
То
The following High Voltage Apparatus has been made safe in accordance with the MDSR for the work detailed on this Permit-to-Work to proceed:
TREAT ALL OTHER APPARATUS AS LIVE
The points of isolation are:
Circuit Main Earths are applied at:
Other precautions and information required to be entered by MDSR <b>3</b> .2.1(b), 4.6.2(c), 5.5.3 and 5.10.2(b) and any local instructions applicable to the work.

The following work to be carried out:
Signed: Print Name:
Time: Date:
2. RECEIPT
I accept responsibility for carrying out the work on the Apparatus detailed on this Permit-to-Work and no attempt will be made by me, or by the persons under my charge, to work on any other Apparatus.
Signed: Print Name:
Time: Date:

Appendix A
(Sample)
MODEL FORM OF PERMIT-TO-WORK - BACK
3. CLEARANCE
All persons under my charge have been withdrawn and warned that it is no longer safe to work on the Apparatus detailed on this Permit-to-Work, and all Additional Earths have been removed or accounted for (see MDSR 4.3.5 (b)).
The work is complete*/incomplete*
All gear and tools have*/have not* been removed
Signed: Print Name:
Time: Date:
* Delete words not applicable
4. CANCELLATION
This Permit-to-Work is cancelled.
Signed: Print Name:

Time: ...... Date: .....

Appendix B
(Sample)
MODEL FORM OF SANCTION-FOR-TEST - FRONT
THE ELECTRICITY COMPANY
DISTRIBUTION SANCTION-FOR-TEST
1. ISSUE No:
То
The following High Voltage Apparatus has been made safe in accordance with the MDSR for the testing described on this Sanction-for-Test to proceed:
The points of isolation are:
Circuit Main Earths are applied at:
Brief description of testing to be carried out:

Signed:	Print Name:
Time:	Date:
2. RECEIPT	
I accept responsibility for necessary to prevent de	or the testing described on this Sanction-for-Test and for taking the precautions anger.
Signed:	Print Name:
Time:	Date:

Appendix I	3
------------	---

(Sample)

#### **MODEL FORM OF SANCTION-FOR-TEST - BACK**

#### 3. CLEARANCE

All persons under my charge have been withdrawn and warned that it is no longer safe to carry out testing on the Apparatus detailed on this Sanction-for-Test, and all Additional Earths have been removed or accounted for (see MDSR 4.3.5 (b)).

The testing is complete\*/incomplete\*.

All gear and tools have\*/have not\* been removed.

The operational state of the Apparatus is the same as at the time of issue of this Sanction-for-Test apart from the exceptions noted below:

Exceptions (if none, state "none	e")
Signed:	Print Name:
Time:	. Date:
* Delete words not applicable.	
4. CANCELLATION	
This Sanction-for-Test is cance	elled.
Signed:	Print Name:
Time:	Date:

Appendix C	
(Sample)	
MODEL FORM OF LIMITATION-OF-ACCESS - FRONT	
THE ELECTRICITY COMPANY	
DISTRIBUTION LIMITATION-OF-ACCESS	
1. ISSUE No:	
То	
Permission is given to carry out the work described below:	
Location	
Access to	
Work to be done	
SAFETY PRECAUTIONS APPLICABLE	
(a) Plant and Apparatus	
(b) Environment	
(c) Access/General	
Signed: Print Name:	
Time: Date:	

Appendix C
(Sample)
MODEL FORM OF LIMITATION-OF-ACCESS - BACK
2. RECEIPT
I accept responsibility for carrying out the work in accordance with this Limitation-of-Access and no other work will be done by me or the persons under my charge at the above location.
Signed: Print Name:
Time: Date:
3. CLEARANCE
All persons under my charge have been withdrawn and warned that it is no longer permitted to carry out the work specified on this Limitation-of-Access.
Signed: Print Name:
Time: Date:
4. CANCELLATION
This Limitation-of-Access is cancelled.
Signed: Print Name:
Time: Date:

#### Appendix D

#### **WORKING AND ACCESS CLEARANCES**

The **Working and Access Clearances** contained in the following Diagrams and tables are derived from the **Safety Distances** 'X' specified in Rule 4.4.1 (Table 1) with the addition of "Application Factors" appropriate to the particular work activity.

Diagram 1:

Specifies the **Safety Distances** for Work on Overhead Lines Carrying **Live High Voltage Conductors** (Rule 4.4.1 refers).

Diagrams 2 and 3:

Specify the **Working and Access Clearances** for work on overhead lines carrying **Live High Voltage Conductors.** (Rules 4.4.4 and 5.10.5.2 refer).

Diagram 4:

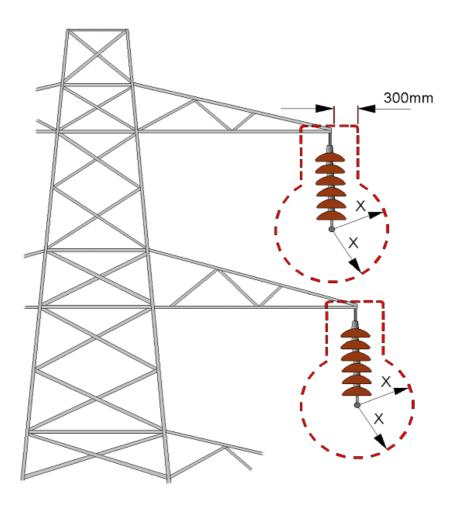
Specifies **Working and Access Clearances** for work in substations and switching stations containing exposed **Live High Voltage Conductors.** (Rules 4.4.4 and 4.5.3 refer).

Diagram 5 and 6:

Specify Working and Access Clearances for High Voltage Live Line Work. (Rules 4.4.4, 6.3.11 and 6.2.2 (Table 2) refer).

### **DIAGRAM 1 - STEEL TOWER (A REMINDER OF SAFETY DISTANCES)**

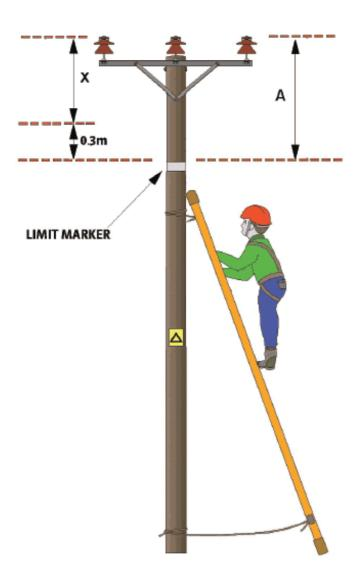
Safety Distances for Work on Overhead Lines Carrying Live High Voltage Conductors, (Rule 4.4.1).



Voltage	Safety Distance 'X'
11kV	0.8 m
33kV	0.8 m
66kV	1.0 m
132kV	1.4 m
275kV	2.4 m
400kV	3.1 m

#### **DIAGRAM 2 - LADDERS OR CLIMBING IRONS**

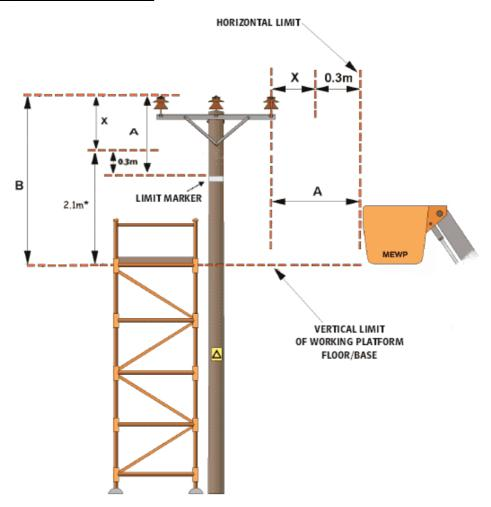
**Working and Access Clearances** for work on or adjacent to structures carrying **Live High Voltage Conductors**. (Rules 4.4.4/5.10.5.2).



Voltage	Safety Distance 'X'	Application Factor	Working and Access Clearance = 'A'
11kV	0.8 m	0.3 m	1.1 m
33kV	0.8 m	0.3 m	1.1 m
66kV	1.0 m	0.3 m	1.3 m
132kV	1.4 m	0.3 m	1.7 m
275kV	2.4 m	0.3 m	2.7 m
400kV	3.1 m	0.3 m	3.4 m

#### **DIAGRAM 3 - WORK PLATFORMS**

Working and Access Clearances for work on or adjacent to structures carrying Live High Voltage Conductors. (Rules 4.4.4/5.10.5.2).

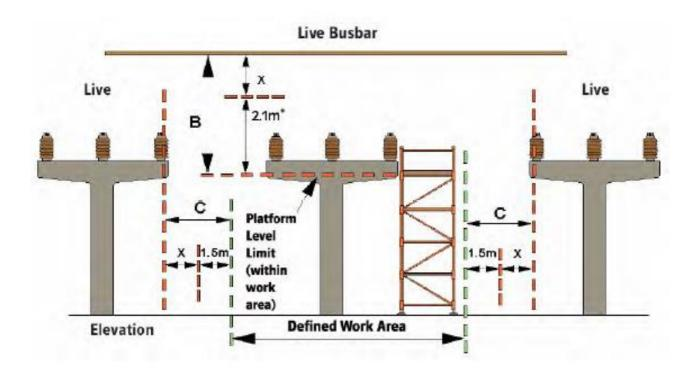


Voltage	Safety Distance = 'X'	Application Factor	Working and Access Clearance = 'A'	Platform Clearance 'B' = Safety Distance 'X' + 2.1m*
11kV	0.8 m	0.3 m	1.1 m	2.9 m
33kV	0.8 m	0.3 m	1.1 m	2.9 m
66kV	1.0 m	0.3 m	1.3 m	3.1 m
132kV	1.4 m	0.3 m	1.7 m	3.5 m
275kV	2.4 m	0.3 m	2.7 m	4.5 m
400kV	3.1 m	0.3 m	3.4 m	5.2 m

<sup>\*</sup> The Platform Application Safety Factor of 2.1m is an absolute minimum. The vertical **Working and Access Clearances** from a platform below a <u>Live Conductor Shall</u> be established such that the **Working and Access Clearance** "A" is always maintained below the <u>Conductor</u>. This <u>Shall</u> take into account the height of the people doing the work, the tools used and the nature of the work.

#### **DIAGRAM 4 – SUBSTATIONS AND SWITCHING STATIONS**

**Working and Access Clearances** for work in Substations and Switching Stations Containing Exposed **Live High Voltage Conductors**. (Rules 4.4.4/4.5.3).

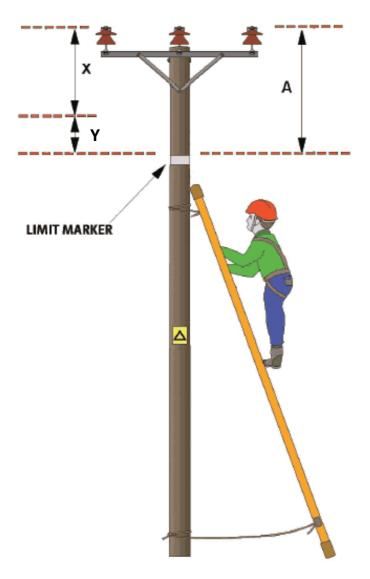


Voltage	Safety Distance 'X'	Horizontal Application Factor	Horizontal Working and Access Clearance 'C'	Platform Clearance 'B' = Safety Distance 'X' + 2.1m*
11kV	0.8 m	1.5 m	2.3 m	2.9 m
33kV	0.8 m	1.5 m	2.3 m	2.9 m
66kV	1.0 m	1.5 m	2.5 m	3.1 m
132kV	1.4 m	1.5 m	2.9 m	3.5 m
275kV	2.4 m	1.5 m	3.9 m	4.5 m
400kV	3.1 m	1.5 m	4.6 m	5.2 m

<sup>\*</sup> The Platform Application Safety Factor of 2.1m is an absolute minimum. The vertical **Working and Access Clearances** from a platform below a <u>Live Conductor Shall</u> be established such that the **Safety Distance** is always maintained below the <u>Conductor</u>. This <u>Shall</u> take into account the height of the people doing the work, the tools used and the nature of the work.

# DIAGRAM 5 – HV LIVE LINE WORK <u>USING</u> LADDERS OR CLIMBING IRONS <u>(Excluding Approved Hot Glove Procedures)</u>

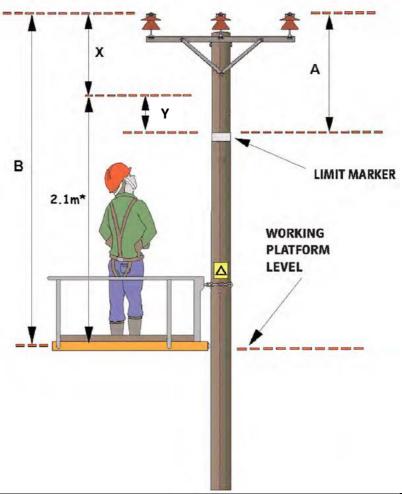
Working and Access Clearances for High Voltage Live Line Work. (Rules 4.4.4, 6.3.11 and 6.2.2)



Voltogo	Safety	Application	Working and Access
Voltage	Distance 'X'	Factor 'Y'	Clearance = 'A'
11kV	0.8 m	<u>0.1 m</u>	<u>0.9 m</u>
33kV	0.8 m	0.3 m	1.1 m
66kV	1.0 m	0.3 m	1.3 m
132kV	1.4 m	0.3 m	1.7 m
275kV	2.4 m	0.3 m	2.7 m
400kV	3.1 m	0.3 m	3.4 m

## DIAGRAM 6 - HV LIVE LINE USING WORK PLATFORMS (Excluding Approved Hot Glove Procedures)

Working and Access Clearances for High Voltage Live Line Work, (Rules 4.4.4, 6.3.11 and 6.2.2)



Voltage	Safety Distance 'X'	Application Factor 'Y'	Working and Access Clearance = 'A'	Platform Clearance 'B' = Safety Distance 'X' + 2.1m*
11kV	0.8 m	<u>0.1 m</u>	<u>0.9 m</u>	2.9 m
33kV	0.8 m	0.3 m	1.1 m	2.9 m
66kV	1.0 m	0.3 m	1.3 m	3.1 m
132kV	1.4 m	0.3 m	1.7 m	3.5 m
275kV	2.4 m	0.3 m	2.7 m	4.5 m
400kV	3.1 m	0.3 m	3.4 m	5.2 m

<sup>\*</sup> The Platform Application Safety Factor of 2.1m is an absolute minimum. The vertical **Working and Access Clearances** from a platform below a <u>Live Conductor Shall</u> be established such that the **Working and Access Clearance** "A" is always maintained below the <u>Conductor</u>. This <u>Shall</u> take into account the height of the people doing the work, the tools used and the nature of the work.

#### © 2022 Energy Networks Association.

All rights reserved. No part of this publication may be reproduced or edited, without the prior written consent of the Energy Networks Association. Specific enquiries concerning this document should be addressed to:

Safety, Health and Environment Team Energy Networks Association 4 More London Riverside London SE1 2AU

Tel: 020 7706 5100

Email: info@energynetworks.org

Web: https://www.energynetworks.org/

Whilst every effort has been made to ensure accuracy of the information contained in the report, the Energy Networks Association accepts no liability for any loss, financial or otherwise, which may result from dependence upon its contents.

This SHE Standard represents good practice and is intended to assist ENA Members in developing their own Company policies. Advice should be taken on the suitability of this document for any other purpose.